


Alessandro Bottaro

L'Aquila, July 2013

### Flows in micro-devices are characterized by:

- small volumes (μl, nl ...) and sizes;
- low energy consumption;
- effects of the microdomain.

Micro-fluidics encompasses many technologies ranging from physics, to chemistry and biotechnology



#### Recent applications of flows in micro-devices:

- Cells-on-chip

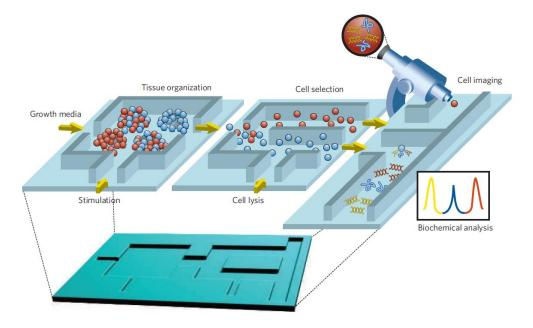


Figure 1 | Tissue organization, culture and analysis in microsystems. Advanced tissue organization and culture can be performed in microsystems by integrating homogeneous and heterogeneous cell ensembles, 3D scaffolds to guide cell growth, and microfluidic systems for transport of nutrients and other soluble factors. Soluble factors — for example, cytokines for cell stimulation — can be presented to the cells in precisely defined spatial and temporal patterns using integrated microfluidic systems. Microsystems technology can also fractionate heterogeneous cell populations into homogeneous populations, including single-cell selection, so different cell types can be analysed separately. Microsystems can incorporate numerous techniques for the analysis of the biochemical reactions in cells, including image-based analysis and techniques for gene and protein analysis of cell lysates. This makes microtechnology an excellent tool in cell-based applications and in the fundamental study of cell biology. As indicated by the yellow arrows, the different microfluidic components can be connected with each other to form an integrated system, realizing multiple functionalities on a single chip. However, this integration is challenging with respect to fluidic and sample matching between the different components, not least because of the difficulty in simultaneously packaging fluidic, optical, electronic and biological components into a single system.

#### Recent applications of flows in micro-devices:

#### Selection of CTC

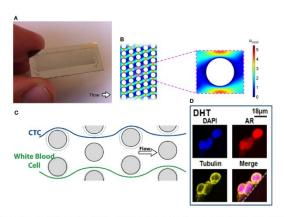


FIGURE 2 | Geometrically-enhanced differential immunocapture (GEDI) microfluidic device. (A) GEDI Chip (B) GEDI post-array (C) illustration of laminar flow through GEDI device (D) Captured CTCs stained for AR and tubulin.

### frontiers in **ONCOLOGY**



### Isolation and characterization of circulating tumor cells in prostate cancer

Elan Diamond<sup>1</sup>, Guang Yu Lee<sup>1</sup>, Naveed H. Akhtar<sup>1</sup>, Brian J. Kirby<sup>1,2</sup>, Paraskevi Giannakakou<sup>1</sup>, Scott T. Tagawa<sup>1</sup> and David M. Nanus<sup>1</sup>\*

- <sup>1</sup> Division of Hematology and Medical Oncology, Weill Cornell Medical College, New York, NY, USA
- <sup>2</sup> Sibley School of Mechanical and Aerospace Engineering, Cornell University, Ithaca, NY, USA

#### Edited by:

Michael R. King, Cornell University,

#### Reviewed by:

Owen McCarty, Oregon Health and Science University, USA Jeffrey Chalmers, The Ohio State University, USA John A. Viator, University of Missouri, USA

#### \*Correspondence:

David M. Nanus, Division of Hematology and Medical Oncology, Weili Cornell Medical College, 1305 York Avenue, Room 741, New York, NY 10021, USA. e-mail: dnanus@med.cornell.edu Circulating tumor cells (CTCs) are tumor cells found in the peripheral blood that putatively originate from established sites of malignancy and likely have metastatic potential. Analysis of CTCs has demonstrated promise as a prognostic marker as well as a source of identifying potential targets for novel therapeutics. Isolation and characterization of these cells for study, however, remain challenging owing to their rarity in comparison with other cellular components of the peripheral blood. Several techniques that exploit the unique biochemical properties of CTCs have been developed to facilitate their isolation. Positive selection of CTCs has been achieved using microfluidic surfaces coated with antibodies against epithelial cell markers or tumor-specific antigens such as EpCAM or prostate-specific membrane antigen (PSMA). Following isolation, characterization of CTCs may help guide clinical decision making. For instance, molecular and genetic characterization may shed light on the development of chemotherapy resistance and mechanisms of metastasis without the need for a tissue biopsy. This paper will review novel isolation techniques to capture CTCs from patients with advanced prostate cancer, as well as efforts to characterize the CTCs. We will also review how these analyzes can assist in clinical decision making. Conclusion: The study of CTCs provides insight into the molecular biology of tumors of prostate origin that will eventually guide the development of tailored therapeutics. These advances are predicated on high yield and accurate isolation techniques that exploit the unique biochemical features of these cells.

Keywords: prostate cancer, circulating tumor cells (CTCs), prostate-specific membrane antigen (PSMA), microfluidic device, androgen receptor (AR)

### Recent applications of flows in micro-devices:

Drug delivery

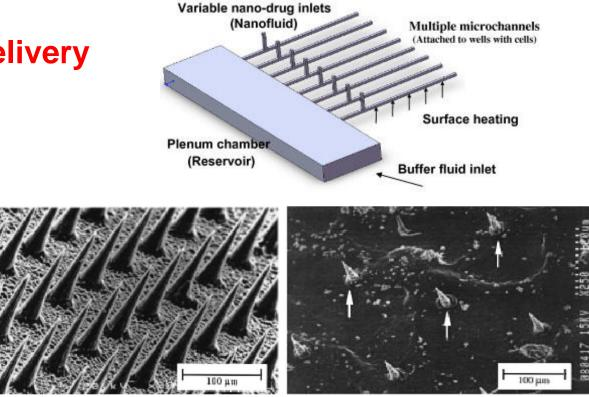


Fig. 4. Microfabricated solid silicon microneedle arrays. Left: A section of a 20 × 20 array of microneedles. Right: Microneedle tips inserted across epidermis (© 1998 IEEE) [28].

### Recent applications of flows in micro-devices:

DNA analysis

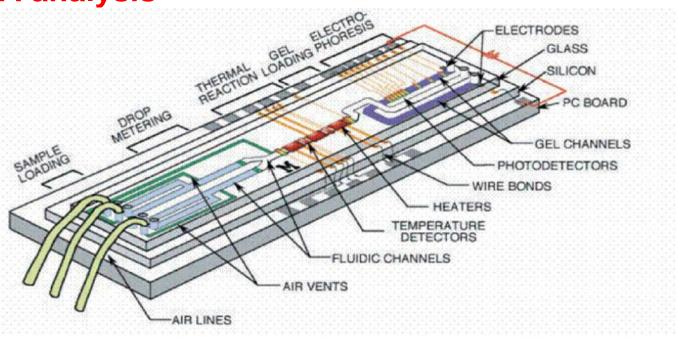
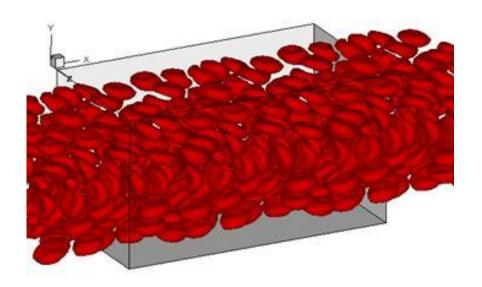
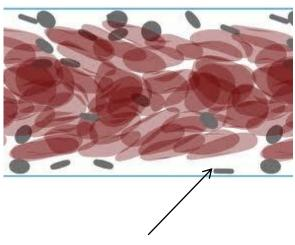


Fig. 8. A schematic of an integrated microfluidic device for DNA analysis

### Other biological applications:

- Red blood cells, vesicles, capsules ...

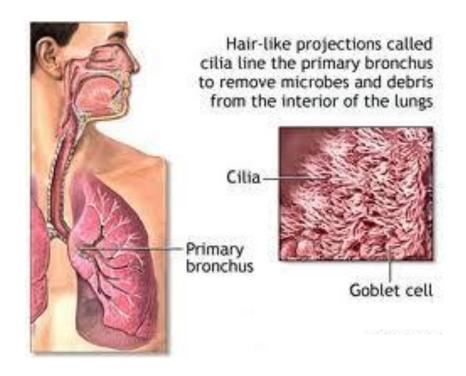




extravasated drug particles

### Other biological applications:

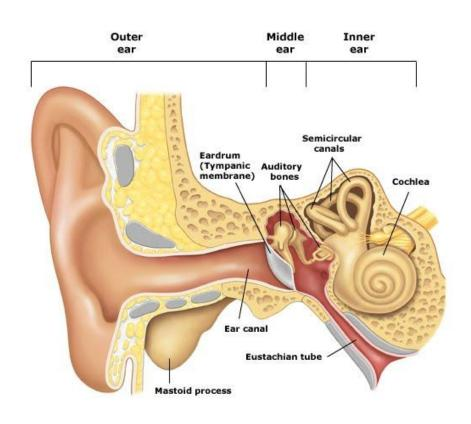
Cilia and flagella



### Other biological applications:

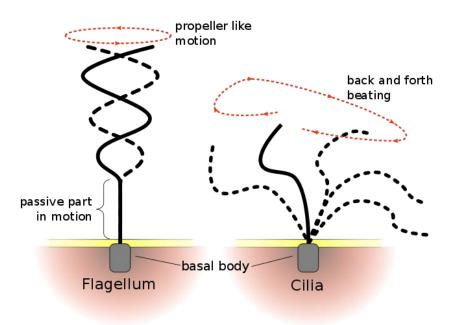
### Cilia and flagella

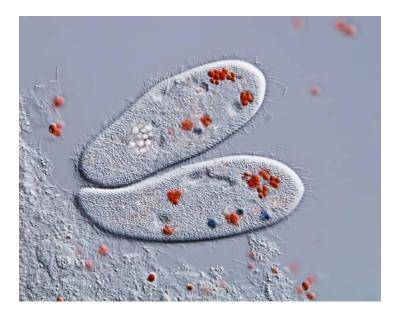
Stereocilia within the cochlea in the inner ear sense vibrations (sound waves) and trigger the generation of nerve signals that are sent to the brain.

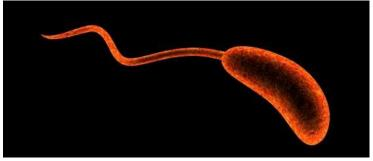


### Other biological applications:

Cilia and flagella











For all these applications (and for many others) it is important to develop an understanding of low Re flows














1965

1991

2008

2010

2012

2013

### Microhydrodynamics → Creeping flows

### Major learning objectives:

- 1. Feeling for viscous (and inviscid) flows
- General solution and theorems for Stokes' flow
- 3. Derive the complete solution for creeping flow around a sphere (water drop in air, etc.)
- Flow past a cylinder: Stokes paradox and the Oseen approximation
- 5. Elementary multipolar solutions (Stokeslet ...)

### George Gabriel Stokes (1819-1903)

- Stokes' law, in fluid dynamics
- Stokes radius in biochemistry
- Stokes' theorem, in differential geometry
- <u>Lucasian Professor of Mathematics</u> at Cambridge University at age 30
- Stokes line, in Raman scattering
- Stokes relations, relating the phase of light reflected from a non-absorbing boundary
- Stokes shift, in fluorescence
- Navier–Stokes equations, in fluid dynamics
- Stokes drift, in fluid dynamics
- Stokes stream function, in <u>fluid dynamics</u>
- Stokes wave in fluid dynamics
- Stokes boundary layer, in <u>fluid dynamics</u>
- Stokes phenomenon in asymptotic analysis
- Stokes (unit), a unit of viscosity
- <u>Stokes parameters</u> and <u>Stokes vector</u>, used to quantify the polarisation of electromagnetic waves
- <u>Campbell–Stokes recorder</u>, an instrument for recording sunshine that was improved by Stokes, and still widely used today
- Stokes (lunar crater)
- Stokes (Martian crater)



# Creeping vs inviscid flows

### **Creeping Flows**

Viscosity goes to ∞ (very low Reynolds number)

Left hand side of the momentum equation is not important (can be taken to vanish).

Friction is important; there is no inertia.

#### **Inviscid Flows**

Viscosity goes to zero (very <u>large</u> Reynolds number)

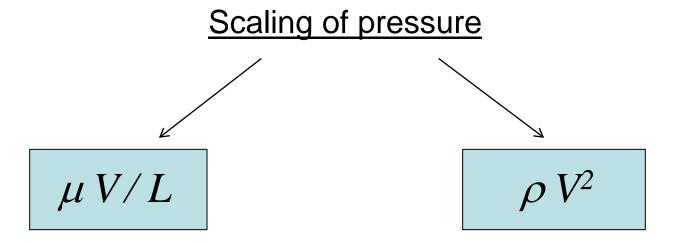
Left hand side of the momentum equation is important. Right hand side of the momentum equation includes pressure only.

Inertia is important; there is no friction.

# Creeping vs inviscid flows

**Creeping Flows** 

**Inviscid Flows** 



# Creeping vs inviscid flows

### **Creeping Flow Solutions**

Use the partial differential equations. Apply transform, similarity, or separation of variables solution.

Use no-slip condition.

Use stream functions for conservation of mass.

#### **Inviscid Flow Solutions**

Use flow potential (if motion can be assumed irrotational), complex numbers.

Use "no normal velocity."

Use velocity potential for conservation of mass.

In both cases, we will assume incompressible flow,  $\nabla \cdot \mathbf{v} = 0$ 

### Incompressible Navier-Stokes equations

$$\nabla \cdot \vec{V} = 0$$

$$\rho \frac{D\vec{V}}{Dt} = \rho \left[ \frac{\partial \vec{V}}{\partial t} + \left( \vec{V} \cdot \nabla \right) \vec{V} \right] = -\nabla p + \rho \vec{g} + \mu \nabla^2 \vec{V}$$

Scaling parameters used to nondimensionalize the continuity and momentum equations, along with their primary dimensions

Scaling Parameter Desc	ription	Primary Dimensions
$V$ Char $f$ Char $P_0 - P_\infty$ Refe	acteristic length acteristic speed acteristic frequency rence pressure difference itational acceleration	$\{L\}$ $\{Lt^{-1}\}$ $\{t^{-1}\}$ $\{mL^{-1}t^{-2}\}$ $\{Lt^{-2}\}$

# Scaling

We define nondimensional variables using the scaling parameters from the table in the previous slide

$$t^* = ft \qquad \vec{x}^* = \frac{\vec{x}}{L} \qquad \vec{V}^* = \frac{\vec{V}}{V}$$
 
$$P^* = \frac{P - P_{\infty}}{P_0 - P_{\infty}} \qquad \vec{g}^* = \frac{\vec{g}}{g} \qquad \nabla^* = L\nabla$$

To plug the nondimensional variables into the NSE, we need to first rearrange the equations in terms of the dimensional variables

$$t = \frac{1}{f}t^{\star}$$
  $\vec{x} = L\vec{x}^{\star}$   $\vec{V} = V\vec{V}^{\star}$   $\nabla = \frac{1}{L}\nabla^{\star}$   $P = P_{\infty} + (P_0 - P_{\infty})P^{\star}$   $\vec{g} = g\vec{g}^{\star}$ 

# Scaling

Now we substitute into the NSE to obtain

$$\rho V f \frac{\partial \vec{V}^{\star}}{\partial t^{\star}} + \frac{\rho V^2}{L} \left( \vec{V}^{\star} \cdot \nabla^{\star} \right) \vec{V}^{\star} = -\frac{P_0 - P_{\infty}}{L} \nabla^{\star} P^{\star} + \rho g \vec{g}^{\star} + \frac{\mu V}{L^2} \nabla^{\star^2} \vec{V}^{\star}$$

Every additive term has primary dimensions  $\{m^1L^{-2}t^{-2}\}$ . To nondimensionalize, we multiply every term by  $L/(\rho V^2)$ , which has primary dimensions  $\{m^{-1}L^2t^2\}$ , so that the dimensions cancel. After rearrangement,

$$\left[ \frac{fL}{V} \right] \frac{\partial \vec{V}^{\star}}{\partial t^{\star}} + \left( \vec{V}^{\star} \cdot \nabla^{\star} \right) \vec{V}^{\star} = - \left[ \frac{P_0 - P_{\infty}}{\rho V^2} \right] \nabla^{\star} P^{\star} + \left[ \frac{gL}{V^2} \right] \vec{g}^{\star} + \left[ \frac{\mu}{\rho VL} \right] \nabla^{\star^2} \vec{V}^{\star}$$

### Dimensionless numbers

### Terms in [] are nondimensional parameters

$$[St] \frac{\partial \vec{V}^{\star}}{\partial t^{\star}} + \left( \vec{V}^{\star} \cdot \nabla^{\star} \right) \vec{V}^{\star} = - [Eu] \nabla^{\star} P^{\star} + \left[ \frac{1}{Fr^{2}} \right] \vec{g}^{\star} + \left[ \frac{1}{Re} \right] \nabla^{\star 2} \vec{V}^{\star}$$

Navier-Stokes equation in nondimensional form

### Nondimensionalization vs normalization

- NSE are now nondimensional, but not necessarily normalized. What is the difference?
- Nondimensionalization concerns only the dimensions of the equation - we can use *any* value of scaling parameters L, V, etc.
- Normalization is more restrictive than nondimensionalization. To *normalize* the equation, we must choose scaling parameters L, V, etc. that are appropriate for the flow being analyzed, such that all nondimensional variables are of order of magnitude unity, i.e., their minimum and maximum values are close to 1.0.  $t^\star \sim 1$   $\vec{x}^\star \sim 1$   $\vec{V}^\star \sim 1$   $P^\star \sim 1$   $\vec{g}^\star \sim 1$   $\nabla^\star \sim 1$

$$t^{\star} \sim 1$$

$$\vec{x}^{\star} \sim 1$$

$$\vec{V}^{\star} \sim 1$$

$$P^{\star} \sim 1$$

$$\vec{g}^{\star} \sim 1$$

$$\nabla^{\star} \sim 1$$

If we have properly normalized the NSE, we can compare the relative importance of the terms in the equation by comparing the relative magnitudes of the nondimensional parameters St, Eu, Fr, and Re.

### The Reynolds number

$$Re = \frac{\rho VL}{\mu}$$

In water ( $\rho \approx 10^3 \text{ kg m}^{-3}$ ,  $\mu \approx 10^{-3} \text{ Pa s}$ ), a swimming bacterium such as *E. coli* with  $V \approx 10 \ \mu \text{m s}^{-1}$  and  $L \approx 1-10 \ \mu \text{m}$  has a Reynolds number  $Re \approx 10^{-5}-10^{-4}$ .

A human spermatozoon with  $V \approx 200 \, \mu \text{m s}^{-1}$  and  $L \approx 50 \, \mu \text{m}$  moves with  $Re \approx 10^{-2}$ .

The larger ciliates, such as Paramecium, have  $V \approx 1 \text{ mm s}^{-1}$  and  $L \approx 100 \mu\text{m}$ , and therefore  $Re \approx 0.1$ .

### The Reynolds number

$$Re = \frac{\rho VL}{\mu}$$

#### Low Re:

- 1.  $Re = \frac{f_{inertial}}{f_{viscous}}$   $\longrightarrow$  viscous forces dominate in the fluid
- 2.  $Re = \frac{\tau_{diff}}{\tau_{adv}}$   $\longrightarrow$  fluid transport dominated by viscous diffusion
- 3. For a given fluid  $\mathcal{F} = \mu^2 | \rho$  is a force, and any body acted upon by a force  $\mathcal{F}$  will experience a Reynolds number of order 1 (whatever its size). Easy to see that  $Re = f_{\text{viscous}} / \mathcal{F}$  and  $Re = (f_{\text{inertial}} / \mathcal{F})^{1/2}$ , so that if  $Re = 1 \rightarrow f_{\text{viscous}} = f_{\text{inertial}} = \mathcal{F}$ . A body moving at low Re therefore experiences forces smaller than  $\mathcal{F}$ , where  $\mathcal{F} \approx 1$  nN for water.

### Leading order terms

■ To simplify NSE, assume  $St \sim 1$ ,  $Fr \sim 1$ 

$$[Eu] \, \nabla^{\star} P^{\star} = \left[ \frac{1}{Re} \right] \, \nabla^{\star 2} \vec{V}^{\star}$$
 Pressure Viscous forces forces

Since  $P^{\star} \sim 1$ ,  $\nabla^{\star} \sim 1$ 

$$Eu = \frac{P_0 - P_{\infty}}{\rho V^2} \sim \frac{1}{Re} = \frac{\mu}{\rho VL} \qquad \qquad P_0 - P_{\infty} \sim \frac{\mu V}{L}$$

■ This is important  $P_0 - P_\infty \sim \frac{\mu V}{L}$ 

$$P_0 - P_\infty \sim \frac{\mu V}{L}$$

(cf. slide 15)

Very different from inertia dominated flows where

$$P_0 - P_\infty \sim \rho V^2$$

Density has completely dropped out of NSE. To demonstrate this, convert back to dimensional form.

$$\nabla P = \mu \nabla^2 \vec{V}$$

This is now a **LINEAR EQUATION** which can be solved for simple geometries.

$$\nabla P = \mu \nabla^2 \mathbf{v}$$

Taking the curl of the equation above we have:

$$\nabla^2 \boldsymbol{\zeta} = \mathbf{0}$$

or

$$\nabla \times \nabla^2 \mathbf{v} = -\nabla \times \nabla \times \nabla \times \nabla \times \mathbf{v} = -\nabla \times \nabla \times \boldsymbol{\zeta} = \mathbf{0}$$

given the vector identity:  $\nabla \times \nabla \times \mathbf{v} = -\nabla^2 \mathbf{v} + \nabla (\nabla \cdot \mathbf{v})$ 



the vorticity field  $\zeta = \nabla \times \mathbf{v}$  is harmonic

$$\nabla P = \mu \nabla^2 \mathbf{v}$$

Taking the divergence of the equation above we have:

since

$$\nabla^2 P = \mathbf{0}$$

$$\nabla \cdot \nabla^2 \mathbf{v} = \nabla^2 (\nabla \cdot \mathbf{v}) = \mathbf{0}$$

on account of the solenoidal velocity field v



the pressure field P is harmonic

(and the velocity field satisfies the biharmonic equation ...)

### **Laplacians** appear everywhere:

$$\nabla^2 \mathbf{v} = \frac{1}{\mu} \nabla P$$

$$\nabla^2 \mathbf{\zeta} = \mathbf{0}$$

$$\nabla^2 P = 0$$

Boundary conditions act as localized sources, and  $\nabla P$  acts as a distributed source.

and this points to the **non-locality** of Stokes flows: the solution at any point is determined by conditions over the entire boundary. Dependence on remote boundary points can be quantified by Green's functions.

### Properties of Stokes flows

- The solutions of Stokes equation are unique
- They can be added because of linearity
- The solutions represent states of minimal dissipation
- The solutions are reversible (scallop theorem)



# Linearity and reversibility

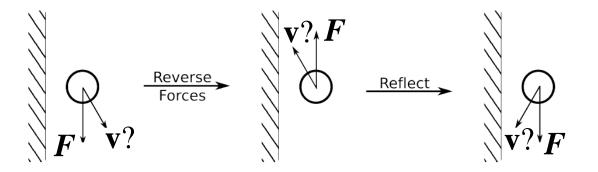
Let  $\{\mathbf{v}_1(\mathbf{r}); P_1(\mathbf{r})\}$  and  $\{\mathbf{v}_2(\mathbf{r}); P_2(\mathbf{r})\}$  be two solutions of Stokes equations which satisfy respectively the conditions  $\mathbf{v}_1 = \mathbf{U}_1(\mathbf{r})$  and  $\mathbf{v}_2 = \mathbf{U}_2(\mathbf{r})$  on the boundary S of the domain. Then  $\{\alpha \ \mathbf{v}_1(\mathbf{r}) + \beta \ \mathbf{v}_2(\mathbf{r}); \alpha P_1(\mathbf{r}) + \beta P_2(\mathbf{r})\}$  is also a solution with boundary condition  $\mathbf{v} = \alpha \ \mathbf{U}_1(\mathbf{r}) + \beta \ \mathbf{U}_2(\mathbf{r})$  over S.

In particular  $\alpha = -1$ ,  $\beta = 0$  is a solution (we inverse the motion of a boundary (U becomes - U) and the fluid velocity is also inverted (v(r) becomes - v(r))  $\longrightarrow$  reversibility of Stokes eq.

# Linearity and reversibility

$$\nabla^2 \mathbf{v} = \frac{1}{\mu} \nabla P + \mathbf{F}$$

If the sign of all forces changes, so does the sign of the velocity field v. This can be used together with symmetry arguments to rule out something:



### Unique solution

This can be demonstrated assuming two different solutions for same boundary conditions and analysing their difference ...

(see, e.g. D. Barthès-Biesel, Microhydrodynamics and Complex Fluids, CRC Press, 2012)

# Minimal dissipation

$$\frac{dK}{dt} = P^{ext} - \Phi$$
, K the total kinetic energy of the flow, and  $\Phi$  the rate of energy dissipation.

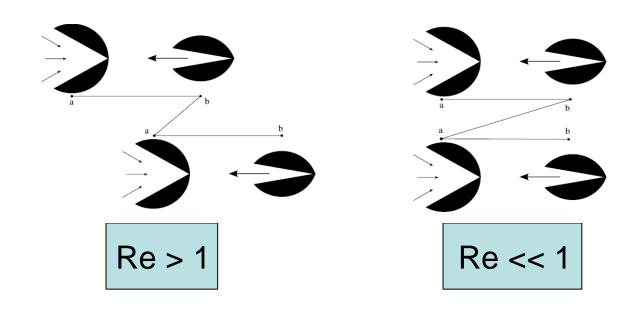
In Stokes flow it is  $\underline{P^{ext}} = \Phi$ , and it is easy to

show that 
$$\Phi = \int_V \sigma_{ij} \, \epsilon_{ij} \, dV$$
, with  $\sigma_{ij} = -p \, \delta_{ij} + 2\mu \, \epsilon_{ij}$ 

$$\epsilon_{ij} = \frac{1}{2} \Big( \frac{\partial v_i}{\partial x_j} + \frac{\partial v_j}{\partial x_i} \Big) \quad \text{rate of strain}$$

is **minimal** (when compared to another solenoidal flow with same boundary conditions, *cf.* Barthès-Biesel, 2010)

# Scallop theorem



#### Life at low Reynolds number

E. M. Purcell

Lyman Laboratory, Harvard University, Cambridge, Massachusetts 02138 (Received 12 June 1976)

American Journal of Physics, Vol. 45, No. 1, January 1977

Copyright© 1977 American Association of Physics Teachers

# Scallop theorem

#### **Theorem**

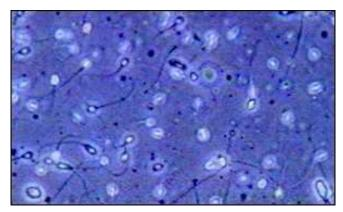
Suppose that a small swimming body in an infinite expanse of Newtonian fluid is observed to execute a periodic cycle of configurations, relative to a coordinate system moving with constant velocity U relative to the fluid at infinity. Suppose that the fluid dynamics is that of Stokes flow. If the sequence of configurations is indistinguishable from the time reversed sequence, then U = 0 and the body does not locomote.

#### Other formulation:

To achieve propulsion at low Reynolds number in Newtonian fluids a swimmer must deform in a way that is not invariant under time-reversal.

# Scallop theorem

Re << 1, micro-organisms use non-reciprocal waves to move (no inertia → symmetry under time reversal); 1 DOF in the kinematics is not enough!





$$\nabla P(\mathbf{r}, t) - \mu \nabla^2 \mathbf{v}(\mathbf{r}, t) = \mathbf{f}_{ext}(\mathbf{r})$$

$$\nabla \cdot \mathbf{v}(\mathbf{r}, t) = 0$$

Assume the external force acts on a single point  $\mathbf{r}'$  in the fluid:

$$\mathbf{f}_{ext}(\mathbf{r}) = \mathbf{F}_0 \delta(\mathbf{r} - \mathbf{r'})$$

because of linearity of Stokes flow, the answer must be linear in  $\mathbf{F}_0$ :

$$\mathbf{v}(\mathbf{r}) = \mathbf{T}(\mathbf{r} - \mathbf{r'}) \cdot \mathbf{F}_0$$
  $\mathbf{T}$  is the Oseen tensor  $P(\mathbf{r}) = \mathbf{g}(\mathbf{r} - \mathbf{r'}) \cdot \mathbf{F}_0$ 

$$P(\mathbf{r}) = \mathbf{g}(\mathbf{r} - \mathbf{r'}) \cdot \mathbf{F}_0$$


Now, assume a <u>continuously distributed force density</u> in the fluid; again because of linearity/superposition:

$$\mathbf{v}(\mathbf{r}) = \int \mathbf{T}(\mathbf{r} - \mathbf{r'}) \cdot \mathbf{f}(\mathbf{r'}) \, d^3 r'$$

$$P(\mathbf{r}) = \int \mathbf{g}(\mathbf{r} - \mathbf{r'}) \cdot \mathbf{f}(\mathbf{r'}) \, d^3 r'$$

The Green's function can be evaluated formally by Fourier transform (*e.g.* J.K.G. Dhont, *An Introduction to Dynamics of Colloids*, Elsevier, Amsterdam 1996) and the result is:

$$\mathbf{T}(\mathbf{r}) = \frac{\mathbf{G}(\mathbf{r})}{8\pi\mu}$$
 with  $\mathbf{G}(\mathbf{r}) = \frac{1}{r}\hat{\mathbf{I}} + \frac{\mathbf{r}\mathbf{r}}{r^3}$ 



The Green's function  $\mathbf{T}(\mathbf{r})$  of a point disturbance in a fluid is known as Stokeslet (or Stokes propagator since it describes how the flow field is propagated throughout the medium by a single localized point force acting on the fluid in  $\mathbf{r}'$  as a singularity); it is a **tensor** which represents the **monopole** of the multipolar expansion for Stokes flow.

Also the pressure Green's function (a **vector**) can be found analytically:

$$\mathbf{g}(\mathbf{r}) = \frac{1}{4\pi} \frac{\mathbf{r}}{r^3}$$

The velocity field decays in space as  $r^{-1}$  and the pressure goes like  $r^{-2}$ .

From the Stokeslet many other solutions can be found; the complete set of singularities for viscous flow can be obtained by differentiation (A.T. Chwang & T.Y.T. Wu, Hydromechanics of low-Reynolds-number flow: II. Singularity method for Stokes flows *J. Fluid Mech.* **67** (1975) 787–815). One derivative leads to force dipoles, with flow fields decaying as  $r^{-2}$ . Two derivatives lead to source dipoles and force quadrupoles, with velocity decaying in space as  $r^{-3}$ . Higher-order singularities are easily obtained by further differentiation.

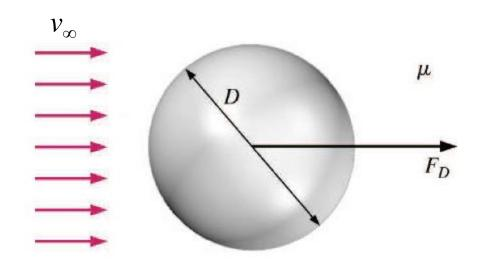
A well-chosen distribution of such singularities can then be used to solve exactly Stokes' equation in a variety of geometries. For example, the Stokes flow past a sphere is a combination of a **Stokeslet** and an *irrotational* point source dipole at the center of the sphere.

### The boundary integral method

A linear superposition of singularities is also at the basis of the boundary integral method to computationally solve for Stokes flows using solely velocity and stress information at the boundary (e.g. C. Pozrikidis, Boundary Integral and Singularity Methods for Linearized Viscous Flow, Cambridge University Press, 1992)

#### Stokes flow

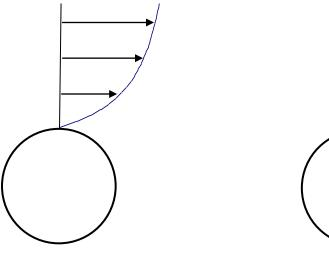
Let's focus on a special case which admits a well-known analytical solution

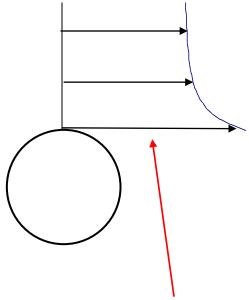


#### A special case: FLOW AROUND A SPHERE

#### **Creeping Flow**

#### **Inviscid Flow**

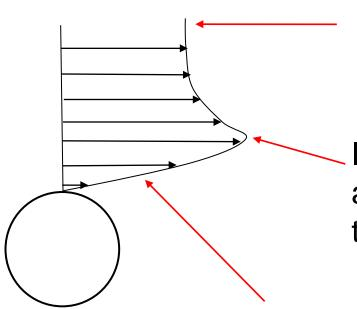




Larger velocity near the sphere is an inertial effect.

## Flow around a sphere

#### **General case:**



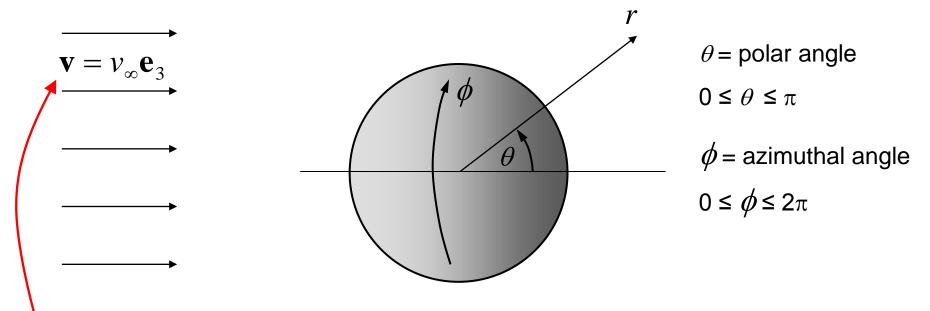
Incident velocity is approached far from the sphere.

Increased velocity as a result of inertia terms.

Shear region near the sphere caused by viscosity and no-slip.

# Stokes flow: the geometry

#### Use Standard Spherical Coordinates: r, $\theta$ , and $\phi$

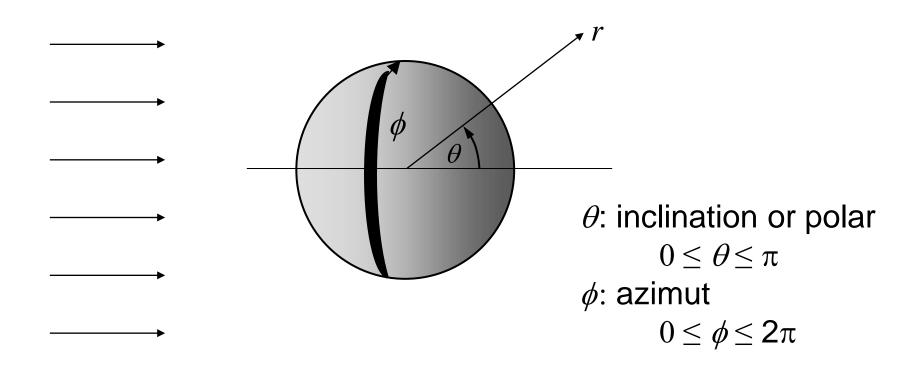


Far from the sphere (large r) the velocity is uniform in the rightward direction;  $e_3$  is the Cartesian (rectangular) unit vector.

# Flow past a sphere: objectives

- 1. Obtain the velocity field around the sphere
- Use this velocity field to determine pressure and shear stress at the sphere surface
- 3. From the <u>pressure</u> and the <u>shear stress</u>, determine the <u>drag</u> force on the sphere as a function of the sphere's velocity
- 4. Analyze similar flow cases ...

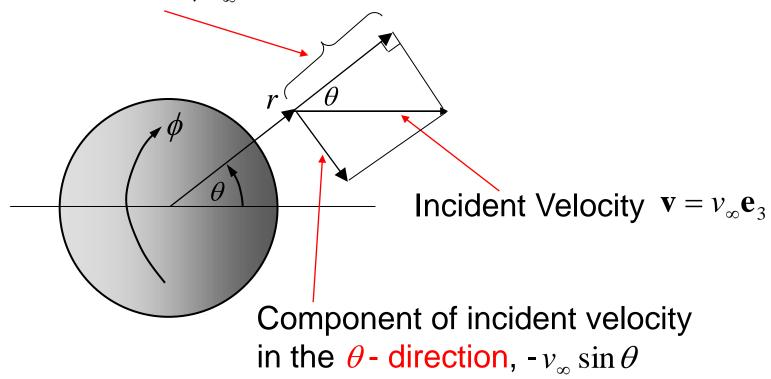
# Symmetry of the geometry



The flow will be symmetric with respect to  $\phi$ 

### Components of the incident flow

Component of incident velocity in the radial direction,  $v_{\infty} \cos \theta$ 



## Reynolds number

One can use the kinematic ( $\nu$ ) or the dynamic ( $\mu$ ) viscosity, so that the Reynolds number may be

$$Re = \frac{VL}{v}$$
 or  $Re = \frac{\rho VL}{\mu}$ 

In the case of creeping flow around a sphere, we use  $v_{\infty}$  for the characteristic velocity, and we use the <u>sphere</u> <u>diameter</u> as the characteristic length scale. Thus,

$$Re = \frac{\rho v_{\infty} D}{\mu}$$

### Summary of equations to be solved

Conservation of mass

$$\nabla \cdot \mathbf{v} = 0$$

takes the following form in spherical coordinates:

$$\frac{1}{r^2} \frac{\partial}{\partial r} (r^2 v_r) + \frac{1}{r \sin \theta} \frac{\partial}{\partial \theta} (v_\theta \sin \theta) + \frac{1}{r \sin \theta} \frac{\partial}{\partial \phi} (v_\phi) = 0$$

$$\left| \frac{1}{r^2} \frac{\partial}{\partial r} (r^2 v_r) + \frac{1}{r \sin \theta} \frac{\partial}{\partial \theta} (v_\theta \sin \theta) = 0 \right| \text{ when } v_\phi = 0 \text{ and } \frac{\partial}{\partial \phi} = 0$$

## Summary of equations (momentum)

Because there is symmetry in  $\phi$ , we only worry about the radial and circumferential components of momentum.

$$\nabla P = \mu \nabla^2 \mathbf{v}$$
 (incompressible, Newtonian Fluid)

In spherical coordinates:

$$-\frac{\partial p}{\partial r} + \mu \left( \mathcal{H}v_r - \frac{2}{r^2} v_r - \frac{2}{r^2} \frac{\partial v_\theta}{\partial \theta} - \frac{2}{r^2} v_\theta \cot \theta \right) = 0$$
$$-\frac{1}{r} \frac{\partial p}{\partial \theta} + \mu \left( \mathcal{H}v_\theta + \frac{2}{r^2} \frac{\partial v_r}{\partial \theta} - \frac{v_\theta}{r^2 \sin^2 \theta} \right) = 0$$

with 
$$\mathcal{H} = \frac{1}{r^2} \frac{\partial}{\partial r} \left( r^2 \frac{\partial}{\partial r} \right) + \frac{1}{r^2 \sin \theta} \frac{\partial}{\partial \theta} \left( \sin \theta \frac{\partial}{\partial \theta} \right)$$

#### Comments

Three equations, one first order, two second order.

Three unknowns ( $v_r$ ,  $v_\theta$  and P).

Two independent variables (r and  $\theta$ ).

Equations are linear (there is a solution).

# Streamfunction approach

We will use a streamfunction approach to solve these equations.

The streamfunction is a differential form that automatically solves the conservation of mass equation and reduces the problem from one with 3 variables to one with two variables.

# Streamfunction (Cartesian)

Cartesian coordinates, the two-dimensional continuity equation is:

$$\frac{\partial u}{\partial x} + \frac{\partial v}{\partial y} = 0$$

If we define a stream function,  $\psi$ , such that:

$$u = \frac{\partial \psi(x, y)}{\partial y}, \quad v = -\frac{\partial \psi(x, y)}{\partial x} = 0$$

Then the two-dimensional continuity equation becomes:

$$\frac{\partial u}{\partial x} + \frac{\partial v}{\partial y} = \frac{\partial}{\partial x} \left( \frac{\partial \psi}{\partial y} \right) + \frac{\partial}{\partial y} \left( -\frac{\partial \psi}{\partial y} \right) = \frac{\partial^2 \psi}{\partial x \partial y} - \frac{\partial^2 \psi}{\partial y \partial x} = 0$$

# Summary of the procedure

- 1. Use a stream function to satisfy conservation of mass.
  - a. Form of  $\psi$  is known for spherical coordinates.
  - b. Gives 2 equations (r and  $\theta$  momentum) and 2 unknowns ( $\psi$  and pressure).
  - c. Need to write B.C.s in terms of the stream function.
- 2. Obtain the momentum equation in terms of velocity.
- 3. Rewrite the momentum equation in terms of  $\psi$ .
- 4. Eliminate pressure from the two equations (gives 1 equation (momentum) and 1 unknown,  $\psi$ ).
- 5. Use B.C.s to deduce a form for  $\psi$  (equivalently, assume a separable solution).

# Procedure (continued)

- 6. Substitute the assumed form for  $\psi$  back into the momentum equation to obtain ordinary differential equations, whose solutions yield  $\psi$ .
- 7. Use the definition of the stream function to obtain the radial and tangential velocity components from  $\psi$ .
- 8. Use the radial and tangential velocity components in the momentum equation to obtain pressure.
- 9. Integrate the  $e_3$  component of both types of forces (pressure and viscous stresses) over the surface of the sphere to obtain the drag force on the sphere.

#### Streamfunction

Recall the following form for conservation of mass:

$$\frac{1}{r^2} \frac{\partial}{\partial r} (r^2 v_r) + \frac{1}{r \sin \theta} \frac{\partial}{\partial \theta} (v_\theta \sin \theta) = 0 \qquad \text{(slide 51)}$$

If we define a function  $\psi(r, \theta)$  as:

$$v_r = \frac{1}{r^2 \sin \theta} \frac{\partial \psi}{\partial \theta}, \ v_\theta = \frac{-1}{r \sin \theta} \frac{\partial \psi}{\partial r}$$

then the equation of continuity is automatically satisfied. We have combined 2 unknowns into 1 and eliminated 1 equation.

Note that other forms work for rectangular and cylindrical coordinates.

# Momentum eq. in terms of $\psi$

Use 
$$v_r = \frac{1}{r^2 \sin \theta} \frac{\partial \psi}{\partial \theta}, \ v_\theta = \frac{-1}{r \sin \theta} \frac{\partial \psi}{\partial r}$$

and conservation of mass is satisfied (procedure step 1).

Substitute these expressions into the steady flow momentum equation (slide 52) to obtain a partial differential equation for  $\psi$  from the momentum equation (procedure step 3):

$$\left[\frac{\partial^2}{\partial r^2} + \frac{\sin\theta}{r^2} \frac{\partial}{\partial \theta} \left(\frac{1}{\sin\theta} \frac{\partial}{\partial \theta}\right)\right]^2 \psi = 0$$

## Elimination of pressure

The final equation on the last slide requires several steps. The first is the elimination of pressure in the momentum equations. The second was substitution of the form for the stream function into the result.

How do we eliminate pressure from the momentum equation? We have:

$$-\nabla P + \mu \nabla \cdot (\nabla \mathbf{v}) = 0$$

We take the curl of this equation to obtain:

$$\nabla \times \nabla \cdot (\nabla \mathbf{v}) = \nabla \times \nabla^2 \mathbf{v} = \mathbf{0}$$

#### Exercise: elimination of pressure

Furthermore:

$$\nabla \times \nabla^2 \mathbf{v} = -\nabla \times \nabla \times \nabla \times \nabla \times \mathbf{v} = -\nabla \times \nabla \times \boldsymbol{\zeta} = \mathbf{0}$$

given the vector identity:  $\nabla \times \nabla \times \mathbf{v} = -\nabla^2 \mathbf{v} + \nabla (\nabla / \mathbf{v})$ 

It can be shown (straightforward, see Appendix A...) that:

$$\mathbf{v} = \nabla \times \left( \frac{\psi \, \mathbf{e}_{\phi}}{r \, \sin \theta} \right)$$

# Momentum in terms of $\psi$

Given that:

$$\mathbf{\zeta} = \nabla \times \nabla \times \left( \frac{\psi \ \mathbf{e}_{\phi}}{r \ sin \, \theta} \right) = -\frac{\mathbf{e}_{\phi}}{r \ sin \, \theta} \left( \frac{\partial^{2} \psi}{\partial r^{2}} + \frac{sin \, \theta}{r^{2}} \frac{\partial}{\partial \theta} \left( \frac{1}{sin \, \theta} \frac{\partial \psi}{\partial \theta} \right) \right)$$

(see Appendix B)

from  $\nabla \times \nabla \times \zeta = 0$  it follows:

$$\nabla \times \nabla \times \nabla \times \nabla \times \left(\frac{\psi \ \mathbf{e}_{\phi}}{r \ sin \, \theta}\right) = 0 \quad \rightarrow \quad \left(E^{2}\right)^{2} \psi = 0$$

# Momentum in terms of $\psi$

$$E^4 \psi = 0$$
, where  $E^2 \equiv \left\{ \frac{\partial}{\partial r^2} + \frac{\sin \theta}{r^2} \frac{\partial}{\partial \theta} \left( \frac{1}{\sin \theta} \frac{\partial}{\partial \theta} \right) \right\}$ .

Thus 
$$\left\{ \frac{\partial}{\partial r^2} + \frac{\sin\theta}{r^2} \frac{\partial}{\partial \theta} \left( \frac{1}{\sin\theta} \frac{\partial}{\partial \theta} \right) \right\}^2 \psi = 0.$$

This equation was given on slide 59.

N.B. The operator  $E^2$  is NOT the laplacian ...

### Boundary conditions in terms of $\psi$

#### From

$$v_{\theta} = \frac{-1}{r \sin \theta} \frac{\partial \psi}{\partial r} = 0 \text{ at } r = R, \quad v_{r} = \frac{1}{r^{2} \sin \theta} \frac{\partial \psi}{\partial \theta} = 0 \text{ at } r = R$$

 $\frac{\partial \psi}{\partial r}$  and  $\frac{\partial \psi}{\partial \theta}$  must be zero for all  $\theta$  at r=R. Thus,  $\psi$  must be constant along the curve r=R. But since the constant of integration is arbitrary, we can take it to be zero at that boundary, i.e.

$$\psi = 0$$
 at  $r = R$ 

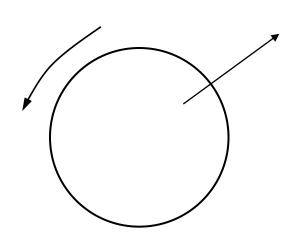
#### Comment

A key to understanding the previous result is that we are talking about the surface of the sphere, where r is fixed.

Because 
$$v_r = 0$$
,  $\frac{1}{r^2 \sin \theta} \frac{\partial \psi}{\partial \theta} = 0$ . And so because  $\frac{\partial \psi}{\partial \theta} = 0$ 

for all  $\theta$ ,  $\psi$  must be constant along that curve.

 $\psi$  does not change as  $\theta$  changes.



As r changes, however, we move off of the curve r = R, so  $\psi$ can change.

### Boundary conditions in terms of $\psi$

From 
$$v_r = \frac{1}{r^2 \sin \theta} \frac{\partial \psi}{\partial \theta}, \quad \frac{\partial \psi}{\partial \theta} = v_r r^2 \sin \theta$$

At 
$$r \to \infty$$
,  $v_r \to v_\infty \cos \theta$  (slide 48)

Thus, as 
$$r \to \infty$$
,  $\frac{\partial \psi}{\partial \theta} \to (v_{\infty} \cos \theta) r^2 \sin \theta = v_{\infty} r^2 \cos \theta \sin \theta$ 

In contrast to the surface of the sphere,  $\psi$  will change with  $\theta$  far from the sphere.

## Boundary conditions in terms of $\psi$

From 
$$v_r = \frac{1}{r^2 \sin \theta} \frac{\partial \psi}{\partial \theta}, \quad \frac{\partial \psi}{\partial \theta} = v_r r^2 \sin \theta$$

$$\psi\big|_{r\to\infty} = \int_0^\theta \frac{\partial \psi}{\partial \theta} d\theta = \int_0^\theta v_r r^2 \sin\theta d\theta = r^2 \int_0^\theta (v_\infty \cos\theta) \sin\theta d\theta$$
$$= \frac{1}{2} r^2 v_\infty \sin^2\theta$$

which suggests the  $\theta$ -dependence of the solution.

$$\psi = f(r) v_{\infty} sin^2 \theta$$

# Comment on separability

For a separable solution we assume that the function  $\psi$  is the product of one function that depends only on r and another one that depends only on  $\theta$ , i.e.

$$\psi(r,\theta) = \Re(r)\Theta(\theta)$$

Whenever the boundary conditions can be written in this form, it is advisable to search for a solution written in this form. Since the equations are linear, the solution will be unique.

# Comment on separability

In our case, the boundary condition at r=R is:

$$\psi(R,\theta) = \Re(R)\Theta(\theta) = 0$$

and the boundary condition at  $r \rightarrow \infty$  is:

$$\psi(\infty,\theta) = \frac{1}{2}v_{\infty}r^2\sin^2\theta$$

Both of these forms can be written as a function of r times a function of  $\theta$ . (For r=R we take  $\Re(R)=0$ ). The conclusion that the  $\theta$  dependence like  $\sin^2\theta$  is reached because these two boundary conditions must hold for all  $\theta$ . A similar statement about the r-dependence cannot be reached.

## Momentum equation

The momentum equation:

$$\nabla P = \mu \ \nabla^2 \mathbf{v}$$

is 2 equations with 3 unknowns  $(P, v_r \text{ and } v_\theta)$ . We have used the stream function (i.e. the fact that  $\mathbf{v}$  is solenoidal) to get 2 equations and 2 unknowns  $(P \text{ and } \psi)$ . We then used these two equations to eliminate P (step 4 on slide 56).

#### Substitute back into momentum eq.

With 
$$\psi = f(r) v_{\infty} sin^2 \theta$$

$$\left[\frac{\partial^2}{\partial r^2} + \frac{\sin\theta}{r^2} \frac{\partial}{\partial \theta} \left(\frac{1}{\sin\theta} \frac{\partial}{\partial \theta}\right)\right]^2 \psi = 0 \quad \text{(slide 63) becomes:}$$

$$\sin^2\theta \left[ \frac{d^4f}{dr^4} - \frac{4}{r^2} \frac{d^2f}{dr^2} + \frac{8}{r^3} \frac{df}{dr} - \frac{8f}{r^4} \right] = 0$$

(cf. calculations in Appendix C)

#### Substitute back into momentum eq.

The resulting ODE is an *equidimensional equation* for which:

$$(r^{4})\frac{d^{4}f}{dr^{4}} - (4r^{2})\frac{d^{2}f}{dr^{2}} + (8r)\frac{df}{dr} - 8f = 0$$

$$f(r) = ar^n$$

Substitution of this form back into the equation yields:

$$f(r) = \frac{1}{4 r} \left[ 2 r^3 - 3 R r^2 + R^3 \right]$$
 (details in Appendix D)

#### Solution for velocity components and vorticity

From the definition of streamfunction and vorticity we have:

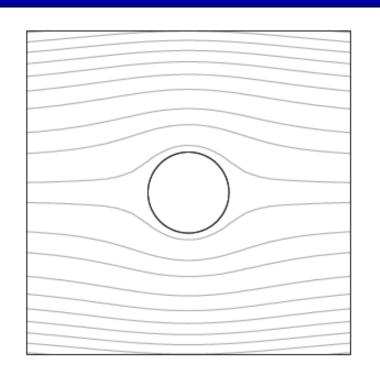
$$\frac{v_r}{v_\infty} = \left[1 - \frac{3}{2} \frac{R}{r} + \frac{1}{2} \left(\frac{R}{r}\right)^3\right] \cos\theta$$

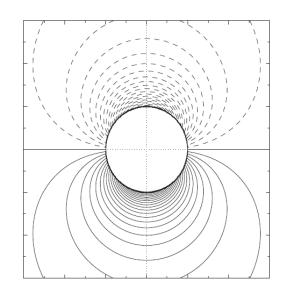
$$\frac{v_{\theta}}{v_{\infty}} = \left[ -1 + \frac{3}{4} \frac{R}{r} + \frac{1}{4} \left( \frac{R}{r} \right)^{3} \right] \sin \theta$$

$$\zeta = -\frac{3 \ v_{\infty} R \sin \theta}{2 \ r^2}$$

(cf. slides 59 & 62)

#### Solution for streamfunction and vorticity





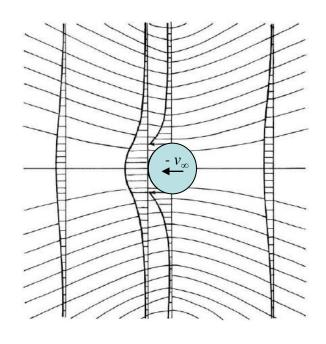
Streamlines and contour lines of the vorticity (dashed/solid lines indicate opposite signs of  $\zeta$ ). Notice the symmetry!

#### Dragging slowly the sphere from right to left ...

i.e. adding a uniform velocity  $v_{\infty}$  the streamfunction becomes:

$$\psi = f(r) v_{\infty} \sin^2 \theta$$
 with

$$f(r) = \frac{1}{4 r} \left[ \frac{2}{r^3} - 3 R r^2 + R^3 \right]$$



upstream-downstream symmetry is the result of the neglect of nonlinearities

#### Multipolar solutions

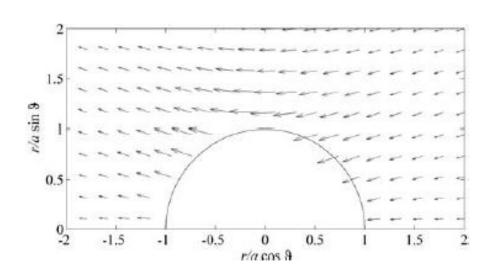
Stokes flow past a sphere is comprised by three terms:

$$\frac{v_r}{v_\infty} = \left[1 - \frac{3}{2} \frac{R}{r} + \frac{1}{2} \left(\frac{R}{r}\right)^3\right] \cos \theta$$

$$\frac{v_\theta}{v_\infty} = \left[-1 + \frac{3}{4} \frac{R}{r} + \frac{1}{4} \left(\frac{R}{r}\right)^3\right] \sin \theta$$

The terms relate to the multipolar solutions arising from the solution of Laplace equation in spherical coordinates. The constant term refers to the uniform free-stream velocity  $v_{\infty}$ ; this is the flow that would be observed if the sphere were absent. The term proportional to R / r is the Stokeslet term; it corresponds to the response of the flow caused by a point force of  $F_{Stokes} = 6 \pi R \mu v_{\infty}$  applied to the fluid at the center of the sphere. The term proportional to  $R^3/r^3$  is a source dipole.

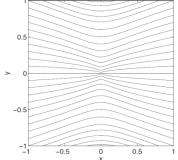
#### **Stokeslet**



The Stokeslet term describes the viscous response of the fluid to the no-slip condition at the particle surface, and this term contains all of the vorticity caused by the viscous action of the particle.

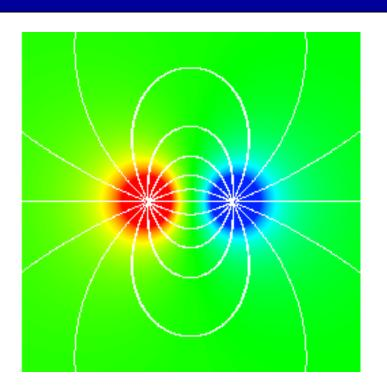
The Stokeslet component of Stokes flow around a sphere moving from right to left along the x-axis. The velocity magnitude along the horizontal axis (right to left) is:

$$u_h = -v_r \cos\theta + v_\theta \sin\theta = \frac{3}{4}v_\infty R/r (1 + \cos^2\theta) = \frac{1}{4}$$



$$\frac{F_{Stokes}}{8\pi\mu r} (1 + \cos^2\theta)$$

#### Potential dipole



The source dipole is not related to the viscous force of the sphere (it is an **irrotational** term), and is caused by the finite size of the sphere. It satisfies Stokes equation with P constant.

The point source dipole component of Stokes flow around a sphere moving from right to left along the x-axis. Note, in comparison to the previous figure, how quickly the velocities <u>decay</u> as the distance from the surface increases.

#### Multipolar solutions

Since the source dipole term decays proportional to  $r^{-3}$  while the Stokeslet term decays proportional to  $r^{-1}$ , the primary long-range effect of the particle is induced by the Stokeslet. Thus, the net force on the fluid induced by the sphere is required to prescribe the flow far from a sphere, rather than the particle size or velocity alone.

Far from a sphere moving in a Stokes flow, the flow does not distinguish between the effects of one particle that has velocity  $v_{\infty}$  and radius 2R and another that has velocity  $2v_{\infty}$  and radius R, since these two spheres have the same drag force. Close to these spheres, of course, the two flows are different, as distinguished by the different dipole terms.

### Effective pressure

To obtain the *effective* pressure, we go back to the momentum equation:

$$\nabla P = \mu \nabla^2 \mathbf{v}$$

Once  $v_r$  and  $v_\theta$  are known, they are replaced into the equation above to yield:

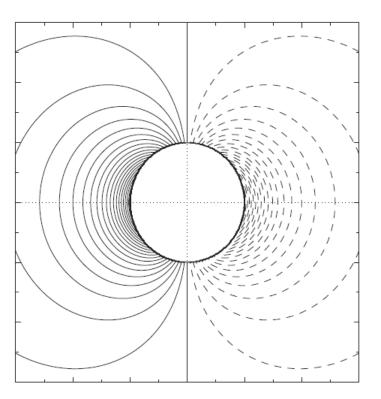
$$\frac{\partial P}{\partial r} = 3\mu v_{\infty} R \frac{\cos \theta}{r^3} \qquad \frac{\partial P}{\partial \theta} = \frac{3}{2} \mu v_{\infty} R \frac{\sin \theta}{r^2}$$

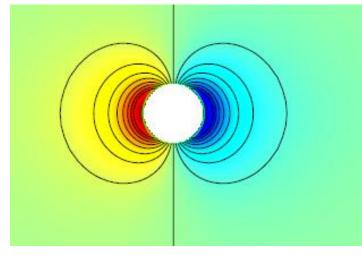
Integration yields:

$$P = p_0 - \frac{3}{2} \mu v_{\infty} R \frac{\cos \theta}{r^2}$$

with  $p_0$  constant of integration. Decay as  $r^{-2}$  related to Stokeslet.

### Effective pressure





CFD solution for Re = 0.1

Contours of the *effective* pressure  $P - p_0$ 

(solid-dashed lines correspond to opposite signs of  $P-p_0$ )

# Drag force

To obtain the drag force on the sphere (r = R), we must remember that it is caused by both the pressure and the viscous stress:

$$\mathbf{F} \cdot \mathbf{e}_{3} = R^{2} \int_{0}^{2\pi} d\phi \int_{0}^{\pi} \left[ \sigma_{rr}(R, \theta) \cos \theta + \sigma_{\theta r}(R, \theta) \left( -\sin \theta \right) \right] \sin \theta \ d\theta =$$

$$= 2 \pi R^{2} \int_{0}^{\pi} \left[ \sigma_{rr}(R, \theta) \cos \theta \sin \theta - \sigma_{\theta r}(R, \theta) \sin^{2} \theta \right] d\theta$$

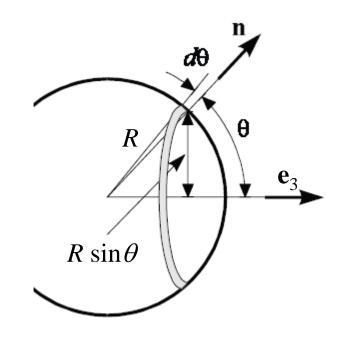
$$\mathbf{g} \qquad \text{used to get the } \mathbf{e}_{3} \text{ component}$$

g  $\sigma_{\theta r}$   $\sigma_{rr}$ 

 $\mathbf{e}_3$  is the direction the sphere

is moving relative to the fluid.

### The surface element on a sphere



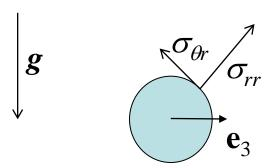
$$dS = 2\pi (R \sin \theta) (R d\theta)$$

# Drag force

The radial and tangential components of the force per unit area exerted on the sphere by the fluid are:

$$\sigma_{rr}(R,\theta) = \left(-p + 2\mu \frac{\partial v_r}{\partial r}\right)_{r=R} = -p(R,\theta) = -p_0 + \frac{3 \mu v_\infty \cos \theta}{2 R}$$

$$\sigma_{\theta r}(R,\theta) = \mu \left( \frac{1}{r} \frac{\partial v_r}{\partial \theta} + \frac{\partial v_\theta}{\partial r} - \frac{v_\theta}{r} \right)_{r=R} = \mu \zeta = -\frac{3 \mu v_\infty \sin \theta}{2 R}$$



Integration gives the fluid force on the sphere along  $e_3$  to be equal to  $6 \pi R \mu v_{\infty}$  which is the celebrated Stokes formula.

# Pressure and viscous drag

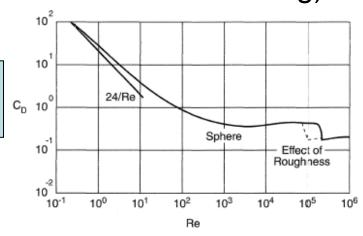
It can be easily found that the drag force can be split as

 $2 \pi R \mu v_{\infty}$  contribution due to pressure forces

4  $\pi R \mu v_{\infty}$  contribution due to viscous forces (skin friction drag)

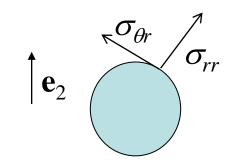
The drag coefficient is  $C_D = 24/Re$ 

$$(Re = 2 v_{\infty}R / v)$$



#### Vertical force

In the vertical balance equation one should also account for the buoyancy force due to the weight of the fluid displaced by the sphere!



$$\mathbf{F} \cdot \mathbf{e}_2 = \frac{4}{3} \pi \ \rho \ g \ R^3$$

#### Potential flow (for comparison)

**No vorticity**  $\rightarrow$  a velocity potential  $\phi$  can be defined

The continuity equation:

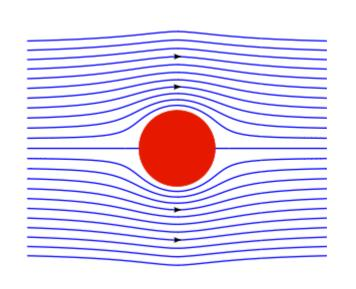
$$\nabla \cdot \mathbf{v} = 0$$


becomes:

$$\nabla \cdot \nabla \phi = \nabla^2 \phi = 0$$

Therefore potential flow reduces to finding solutions to Laplace's equation.

### Potential flow (for comparison)

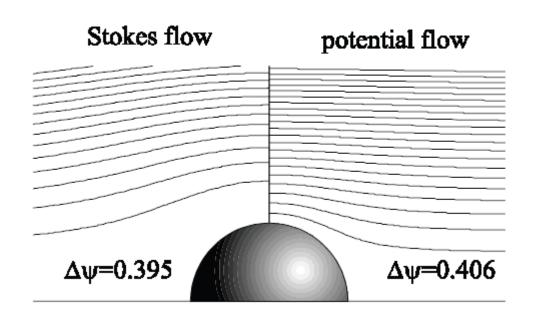




Streamlines are similar, isobars are not.

 $C_D = 0 \rightarrow D$ 'Alembert paradox

### Stokes vs potential flow



In fact, streamlines are not so similar! In creeping flows even distant streamlines are displaced, an effect of the *non-locality* of Stokes equation.

#### Back to Stokes flow past a sphere

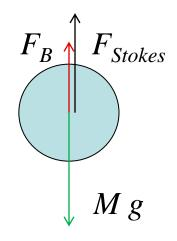
Vertical forze balance over a vertically *falling sphere* with *Re* << 1 yields:

$$F_3 = Mg$$
 (with  $M$  the mass of the sphere of density  $\bar{\rho}$ )

so that the terminal velocity of the sphere is:

$$v_{\infty} = \frac{2}{9} \frac{\rho g R^2}{\mu} \left( 1 - \frac{\overline{\rho}}{\rho} \right)$$

and the sphere move downwards when  $\overline{\rho} > \rho$  (i.e., when it is denser than the fluid)

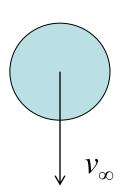


The Reynolds number of the fluid in the vicinity of the sphere is:

$$Re = \frac{2\rho \, v_{\infty} R}{\mu} = \frac{4}{9} \frac{g R^3}{v^2} |1 - \frac{\overline{\rho}}{\rho}|$$

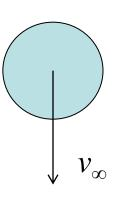
with  $v = \mu / \rho$  the fluid's kinematic viscosity.

Example: grain of sand falling through water at 20°C, we have  $\bar{\rho}/\rho \simeq 2$  and  $\nu = 1.0 \times 10^{-6}$  m<sup>2</sup>/s. Hence,  $Re = (R/6 \times 10^{-5})^3$ , where R is measured in meters. For  $Re \cong 1$  this yields a radius R of the sand grain of about 60  $\mu$ m and the corresponding velocity is  $v_{\infty} = 8 \times 10^{-3}$  m/s.



Another example: droplet of water falling through air at  $20^{\circ}$ C and atmospheric pressure, we have  $\overline{\rho}/\rho \simeq 780$  and  $\nu = 1.5 \times 10^{-5}$  m²/s. Hence,  $Re = (R/4 \times 10^{-5})^3$ , where R is measured in meters. For  $Re \cong 1$  this yields a radius R of the water droplet of about 40  $\mu$ m and the corresponding velocity is  $v_{\infty} = 0.2$  m/s.

Microparticles achieve equilibrium quickly.



Given a system with small but finite Reynolds number, the *instantaneity* of the particle response can be quantified by calculating the Stokes number Sk, which is the ratio of the particle lag time to the characteristic time over which the flow changes. The characteristic flow time can come from the characteristic time of an unsteady boundary condition, or from the ratio  $v_{\infty}/l$  of the characteristic velocity and length scale from a steady boundary condition in a nonuniform flow. Choosing the latter, we have

$$Sk = \frac{\tau_p}{l/v_{\infty}} = \frac{2 R^2 \rho_p v_{\infty}}{9\mu l}.$$

Particles with Stokes number  $Sk \ll 1$  can be assumed to be always in steady-state with a local velocity field given by the idealized solution derived earlier.

Exercise: estimate  $\tau_p$  (Appendix E)

But what happens when we are <u>far</u> from the body, i.e.  $r/R \rightarrow \infty$ ?

Sufficiently far from the sphere the Stokeslet dominate:

$$\frac{v_r}{v_{\infty}} = \left[1 - \frac{3}{2}\frac{R}{r} + \frac{1}{2}\left(\frac{R}{r}\right)^3\right] \cos\theta$$

$$\frac{v_{\theta}}{v_{\infty}} = \left[ -1 + \frac{3}{4} \frac{R}{r} + \frac{1}{4} \left( \frac{R}{r} \right)^{3} \right] \sin \theta$$

Hence:

$$[\rho(\mathbf{v}\cdot\nabla)\mathbf{v}]_r = \rho\left[v_r\frac{\partial v_r}{\partial r} + \frac{v_\theta}{r}\frac{\partial v_r}{\partial \theta} - \frac{v_\theta^2}{r}\right] \sim \frac{\rho v_\infty^2 R}{r^2}$$

The viscous term scales like:

$$(\mu \nabla^2 \mathbf{v})_r \sim \mu \frac{\partial^2 v_r}{\partial r^2} \sim \frac{\mu v_\infty R}{r^3}$$

Hence:

$$\frac{[\rho(\mathbf{v}\cdot\nabla)\mathbf{v}]_r}{(\mu\nabla^2\mathbf{v})_r}\sim \frac{\rho v_{\infty}r}{\mu}\sim Re^{\frac{r}{R}} \text{ as } r\to\infty$$

and even if Re << 1, inertia inevitably dominates viscosity at sufficiently large  $\frac{r}{R}$ , and the Stokes approx breaks down.

# Oseen approximation

The remark above has first been made by Carl Wilhelm Oseen; he suggested to look at the flow as a uniform component plus a small disturbance  $\mathbf{v} = v_{\infty} \mathbf{i} + \mathbf{u}$  (valid <u>far</u> from body ...) The linearized momentum equation becomes:

$$\rho \, v_{\infty} \frac{\partial \, \boldsymbol{u'}}{\partial \, \boldsymbol{x}} = - \, \nabla p + \mu \, \nabla^2 \boldsymbol{u'} \qquad \text{Oseen's eq.}$$

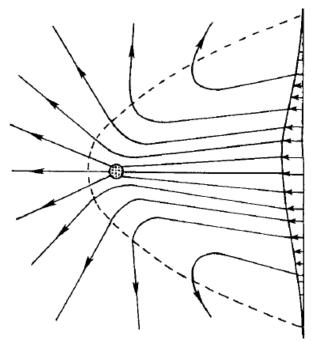
For a moving sphere the boundary conditions are:

$$u'=v'=w'=0$$
 at infinity,  $u'=-v_{\infty}, \quad v'=w'=0$  at the surface,

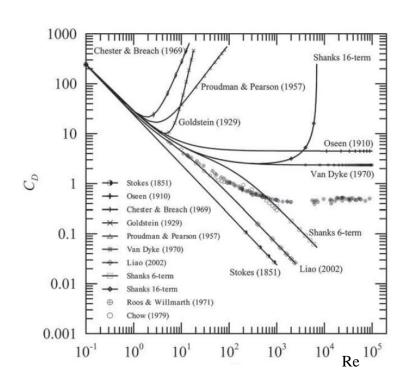
and Oseen was able to find an analytical solution (1910).

## Oseen approximation

$$C_D = \frac{24}{\text{Re}} \left( 1 + \frac{3}{16} \text{Re} \right)$$



Oseen asymmetric solution for a moving sphere



Suppose a drop moves at constant speed V in a surrounding fluid, and suppose the two fluids are immiscible. Transform to a frame of reference in which the drop is stationary and centred at the origin; further, assume that Re both immediately outside and inside the drop are much less than unity ( $\rightarrow$  Stokes flow). Same analysis as before yields:

$$\psi(r,\theta) = \sin^2\theta \left(\frac{A}{r} + Br + Cr^2 + Dr^4\right)$$
 outside the drop

$$\psi(r,\theta) = \sin^2\theta \left(\frac{\overline{A}}{r} + \overline{B}r + \overline{C}r^2 + \overline{D}r^4\right) \quad \text{inside the drop}$$

The velocity components (both inside and outside the drop)
Have the same form, i.e.

$$v_r = \frac{1}{r \sin \theta} \frac{\partial}{\partial \theta} \left( \frac{\psi}{r} \right) = 2 \cos \theta \left( \frac{A}{r^3} + \frac{B}{r} + C + Dr^2 \right)$$

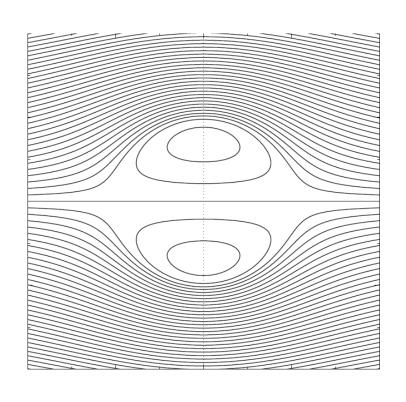
$$v_{\theta} = -\frac{1}{r} \frac{\partial}{\partial r} \left( \frac{\psi}{\sin \theta} \right) = -\sin \theta \left( -A/r^3 + B/r + 2C + 4Dr^2 \right)$$

Boundary conditions (Appendix F) yield:


$$\psi(r,\theta) = \frac{1}{4} V a^2 \sin^2 \theta \left[ \left( \frac{\overline{\mu}}{\mu + \overline{\mu}} \right) \frac{a}{r} - \left( \frac{2\mu + 4\overline{\mu}}{\mu + \overline{\mu}} \right) \frac{r}{a} + 2\left( \frac{r}{a} \right)^2 \right]$$

$$\psi(r,\theta) = \frac{1}{4} V a^2 \sin^2 \theta \left(\frac{\mu}{\mu + \overline{\mu}}\right) \left(\frac{r}{a}\right)^2 \left[1 - \left(\frac{r}{a}\right)^2\right]$$

(the drop radius is a)



$$\overline{\mu}/\mu = 10$$



$$\overline{\mu}/\mu = 1/10$$

# Axisymmetric Stokes flow in and around a fluid sphere

If the drop is falling under the effect of gravity the discontinuity in radial stress across the drop boundary is:

$$\sigma_{rr}(a_{+},\theta) - \sigma_{rr}(a_{-},\theta) = \overline{p}_{0} - p_{0} + (\underline{\rho} - \overline{\rho}) g a \cos \theta - 3\mu \frac{V}{a} \left[ \frac{\mu + (3/2)\overline{\mu}}{\mu + \overline{\mu}} \right] \cos \theta$$

i.e.

$$\overline{p}_0 - p_0 = \frac{2\gamma}{\sigma}$$
  $\gamma$ : surface tension

$$V = \frac{a^2 g}{3 v} \left( 1 - \frac{\overline{\rho}}{\rho} \right) \left[ \frac{\mu + \overline{\mu}}{\mu + (3/2)\overline{\mu}} \right]$$

#### Axisymmetric Stokes flow in and around a fluid sphere

$$V = \frac{a^2 g}{3 v} \left( 1 - \frac{\overline{\rho}}{\rho} \right) \left[ \frac{\mu + \overline{\mu}}{\mu + (3/2)\overline{\mu}} \right]$$

#### Limiting cases:

$$\overline{\mu} \gg \mu$$

$$V = \frac{2}{9} \frac{a^2 g}{v} \left( 1 - \frac{\overline{\rho}}{\rho} \right)$$
 i.e. the drop acts like a solid sphere

$$\overline{\mu} \ll \mu$$
 and  $\overline{\rho} \ll \rho$   $V = \frac{a^2 g}{3 v}$ 

$$V = \frac{a^2 g}{3 v}$$

i.e. the drop behaves like an air bubble rising through a liquid

# Axisymmetric Stokes flow in and around a fluid sphere

#### Computation of the drag force gives:

$$F_D = 2 \pi \mu a V \left( \frac{2 \mu + 3 \overline{\mu}}{\mu + \overline{\mu}} \right)$$

#### Limiting cases:

$$\overline{\mu} \gg \mu$$

$$F_D = 6 \pi \mu a V$$

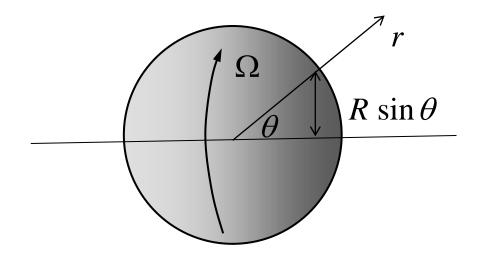
i.e. the drop acts like a solid sphere

$$\overline{\mu} \ll \mu$$

$$F_D = 4 \pi \mu a V$$

i.e. the drop behaves like an air bubble rising through a liquid

Stokes flow past a sphere rotating with angular velocity  $\Omega$ .



Because of symmetry we expect only the azimuthal component of the velocity  $v_{\phi}$  to be non-zero; further, we expect it to depend only on r and the polar angle  $\theta$ .

Also pressure is expected to be independent of  $\phi$ . The  $\phi$ - component of the momentum equation reads "simply":

$$\mu \left( \frac{1}{r} \frac{\partial^2}{\partial r^2} \left( r \ v_{\phi} \right) + \frac{1}{r^2} \frac{\partial^2 v_{\phi}}{\partial \theta^2} + \frac{\cot \theta}{r^2} \frac{\partial v_{\phi}}{\partial \theta} - \frac{v_{\phi}}{r^2 \sin^2 \theta} \right) = 0$$

Ansatz:  $v_{\phi}(r,\theta) = f(r) \sin \theta$ ; this leads to

$$\frac{d^2 f}{dr^2} + \frac{2}{r} \frac{df}{dr} - \frac{2}{r^2} f = 0$$

The solution has the form  $f(r) = r^{\alpha}$ , and it is easy to find

$$\alpha = -2$$
 acceptable solution as  $r \to \infty$ 

$$\alpha = 1$$
 not acceptable

Thus: 
$$v_{\phi}(r,\theta) = A r^{-2} \sin \theta$$

with  $A = \Omega R^3$  to satisfy the boundary condition at the wall.

#### Resisting torque

$$\tau_{r\phi} = \mu \left( \frac{\partial v_{\phi}}{\partial r} - \frac{v_{\phi}}{r} \right) = -3\mu \Omega \sin \theta \quad \text{for } r = R$$

$$T = \int \tau_{r\phi} R \sin \theta \ dS = 2 \pi R^2 \int_0^{\pi} \tau_{r\phi} R \sin^2 \theta \ d\theta =$$

$$= -6 \pi \mu \Omega R^{3} \int_{0}^{\pi} \sin^{3} \theta d\theta = -6 \pi \mu \Omega R^{3} \left[ \frac{\cos^{3} \theta}{3} - \cos \theta \right]_{0}^{\pi} =$$

$$=$$
  $-8 \pi \mu R^3 \Omega$ 

In theory, low Re flow around a circular cylinder (imagined to be infinitely long in the direction of its axis so that a two-dimensional problem can be set up) can be dealt with in the same way as for a sphere. This yields however what is known as Stokes paradox:

No solutions can be found for Stokes equation past a 2D cylinder, satisfying boundary conditions on the cylinder surface and far away from it!

We already know that  $\nabla^2 \zeta = 0$  (slide 26)

and this leads to the biharmonic equation in 2D:

$$\nabla^4 \psi = 0$$

since it is easy to see that the (only) component of the vorticity is  $\zeta = -\nabla^2 \psi$  .

We know that in cylindrical coordinates, using only r and  $\theta$ :

$$\nabla^2 \psi = \frac{1}{r} \frac{\partial}{\partial r} \left( r \frac{\partial \psi}{\partial r} \right) + \frac{1}{r^2} \frac{\partial^2 \psi}{\partial \theta^2}.$$

Ansatz for the streamfunction:  $\psi = f(r) \sin \theta$ , and the biharmonic equation yields:

$$\left[ \frac{d^2}{dr^2} + \frac{1}{r} \frac{d}{dr} - \frac{1}{r^2} \right]^2 f = 0$$

By quadrature the most general solution is:

$$f(r) = A r^3 + B r \ln r + C r + \frac{D}{r}$$

The continuity equation is:

$$\nabla \cdot \mathbf{v} = \frac{1}{r} \frac{\partial}{\partial r} (r \ v_r) + \frac{1}{r} \frac{\partial v_{\theta}}{\partial \theta} = 0$$

so that

$$v_r = \frac{1}{r} \frac{\partial \psi}{\partial \theta}$$
 and  $v_\theta = -\frac{\partial \psi}{\partial r}$ 

$$v_{r} = \frac{1}{r} \frac{\partial \psi}{\partial \theta} = \left( A r^{2} + B \ln r + C + \frac{D}{r^{2}} \right) \cos \theta$$

$$v_{\theta} = -\frac{\partial \psi}{\partial r} = \left[ -3A r^{2} - B (\ln r + 1) - C + \frac{D}{r^{2}} \right] \sin \theta$$

The condition at infinity requires A = B = 0

$$v_{r} = \frac{1}{r} \frac{\partial \psi}{\partial \theta} = \left( \frac{A}{r^{2}} + \frac{B}{\ln r} + C + \frac{D}{r^{2}} \right) \cos \theta$$

$$v_{\theta} = -\frac{\partial \psi}{\partial r} = \left[ -\frac{3A}{r^{2}} - \frac{B}{\ln r} (\ln r + 1) - C + \frac{D}{r^{2}} \right] \sin \theta$$

The no-slip conditions at r = R give:

$$C + D R^{-2} = 0$$
 and  $-C + D R^{-2} = 0 \longrightarrow C = D = 0$ !

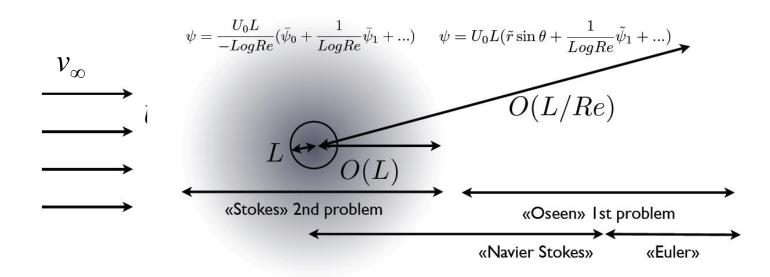
The point is that Stokes equation is only valid in a neighborhood of the cylinder, not far away from it. Suppose we are at a distance L from the cylinder centerline, and suppose that the velocity disturbance is q there  $(q << v_{\infty})$ . Then, the inertial force  $\rho(\mathbf{v} \cdot \nabla) \mathbf{v}$ scales like  $\rho v_{\infty} q/L$ , whereas the viscous term  $\mu \nabla^2 \nu$  scales like  $\mu q / L^2$ .

The two estimates are comparable when

$$\frac{\rho \ v_{\infty}R}{\mu} \frac{L}{R} \approx 1$$

i.e. when  $Re^{-1}$  is of order L/R advection is important and Stokes equation is not applicable.

The correct way of dealing with the problem is via matched asymptotic expansions (see, e.g., M. Van Dyke, Perturbation Methods in Fluid Mechanics, 1975, Parabolic Press).



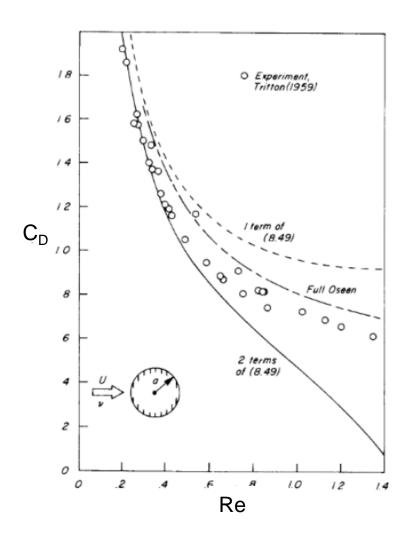
### again Oseen ...

By accounting for inertia and modifying the Stokes equation with a linearized advective term, a solution (invalid near the cylinder surface!) can be found (after much pain ...) that eventually leads to a drag force per unit length approximately equal to

$$F_D \cong \frac{4 \pi \mu v_{\infty}}{1/2 - \gamma - \ln(Re/8)}$$

with  $\gamma$  the Euler constant ( $\gamma \approx 0.577$ )

### again Oseen ...




MAE results from Van Dyke (1975)

Conclusions: in 3D (sphere) the Stokes equation works fine, whereas in 2D (cylinder) the distant effect of a cylinder must be determined from Oseen's model.

## So far we have just started to scratch the surface of micro-hydrodynamics...

Why?

Let's take a look at the table of contents of Kirby's book ...



#### Contents

Prefa Nom	ice enclature	page xv
Intro	duction	1
	matics, Conservation Equations, and Boundary Conditions for	
	npressible Flow	6
1.1	Fluid statics	
1.2	Kinematics of a fluid velocity field	
1.2	1.2.1 Important geometric definitions	7
	1.2.2 Strain rate and rotation rate tensors	10
1.3	Governing equations for incompressible flow	13
	1.3.1 Conservation of mass: continuity equation	13
	1.3.2 Conservation of momentum: the Navier–Stokes equations	14
1.4	Constitutive relations	17
	1.4.1 Relation between strain rate and stress	17
	1.4.2 Non-Newtonian fluids	19
1.5	Surface tension	20
	1.5.1 Definition of surface tension and interfacial energy	20
	1.5.2 Young-Laplace equation	20
	1.5.3 Contact angle	21
	1.5.4 Capillary height	22
	1.5.5 Dynamic contact angle	24
1.6	Velocity and stress boundary conditions at interfaces	24
	1.6.1 Kinematic boundary condition for continuity of normal velocity	24
	1.6.2 Dynamic boundary condition for continuity of tangential velocity	25
	1.6.3 Dynamic boundary conditions for stresses	26
	1.6.4 The physics of the tangential velocity boundary condition	30
1.7	Solving the governing equations	32
1.8	Flow regimes	33
1.9	A word on terminology and the microfluidics literature	33
	Summary	34
1.11	Supplementary reading	36
1.12	Exercises	36
Unid	irectional Flow	41
2.1	Steady pressure- and boundary-driven flow through long channels	41
	2.1.1 Couette flow	41
	2.1.2 Poiseuille flow	46

	2.2	Startu	p and development of unidirectional flows	49
	2.3	Summ	nary	50
	2.4	Suppl	ementary reading	51
	2.5	Exerc	ises	51
3	Hydr	aulic Ci	rcuit Analysis	60
	3.1	Hydra	ulic circuit analysis	60
	3.2	Hydra	ulic circuit equivalents for fluid flow in microchannels	62
		3.2.1	Analytic representation of sinusoidal pressures and flow rates	68
		3.2.2	Hydraulic impedance	69
		3.2.3	Hydraulic circuit relations	70
		3.2.4	Series and parallel component rules	70
	3.3	Soluti	on techniques	72
	3.4	Summ	•	74
	3.5		ementary reading	75
	3.6	Exerc		75
4	Pass	ive Sca	lar Transport: Dispersion, Patterning, and Mixing	79
	4.1		e scalar transport equation	80
		4.1.1	Scalar fluxes and constitutive properties	80
		4.1.2	Scalar conservation equation	80
	4.2		s of mixing	82
	4.3		uring and quantifying mixing and related parameters	84
	4.4		ow-Reynolds-number, high-Peclet-number limit	87
		4.4.1	The high-Peclet-number limit	87
		4.4.2		87
	4.5		nar flow patterning in microdevices	88
	4.6		r-Aris dispersion	89
	4.7	Summ		91
	4.8		ementary reading	92
	4.9	Exerc		92
5			es and Electrodynamics	97
•	5.1		rostatics in matter	97
	5.1	5.1.1	Electrical potential and electric field	97
		5.1.2	Coulomb's law, Gauss's law for electricity in a material, curl	97
		3.1.2	of electric field	98
		512		
		5.1.3 5.1.4	Polarization of matter and electric permittivity	100
		3.1.4	Material, frequency, and electric-field dependence of electrical permittivity	102
		5.1.5	Poisson and Laplace equations	102
		5.1.6	Classification of material types	104
		5.1.7		105
			Electrostatic boundary conditions	
		5.1.8	Solution of electrostatic equations Maxwell stress tensor	107
		5.1.9		107
			Effects of electrostatic fields on multipoles	108
	5.2		odynamics	109
		5.2.1	Charge conservation equation	110
		5.2.2	Electrodynamic boundary conditions	110
		523	Field lines at substrate walls	112

	5.3	Analytic representations of electrodynamic quantities: complex		7.4 Potential flow in axisymmetric systems in spherical coordinates 17.
		permittivity and conductivity	112	7.5 Summary 17:
		5.3.1 Complex description of dielectric loss	115	7.6 Supplementary reading 173
	5.4	Electrical circuits	116	7.7 Exercises 174
		5.4.1 Components and properties	117	7.7 EXERCISES 11/4
		5.4.2 Electrical impedance	119	8 Stokes Flow
		5.4.3 Circuit relations	119	8.1 Stokes flow equation 178
		5.4.4 Series and parallel component rules	120	8.1.1 Different forms of the Stokes flow equations 179
	5.5	Equivalent circuits for current in electrolyte-filled microchannels	122	8.1.2 Analytical versus numerical solutions of the Stokes flow equations 180
		5.5.1 Electrical circuit equivalents of hydraulic components	122	8.2 Bounded Stokes flows 186
	5.6	Summary	126	8.2.1 Hele-Shaw flows 18
	5.7	Supplementary reading	127	8.2.2 Numerical solution of general bounded Stokes flow problems 183
	5.8	Exercises	127	8.3 Unbounded Stokes flows 18
_				
6	Electr	oosmosis	131	8.3.1 Stokes flow over a sphere in an infinite domain 18: 8.3.2 General solution for Stokes flow over a sphere in an infinite domain 18:
		Matched asymptotics in electroosmotic flow	132	·
	6.2	Integral analysis of Coulomb forces on the EDL	132	
	6.3	Solving the Navier–Stokes equations for electroosmotic flow		
		in the thin-EDL limit	135	8.3.5 Stokes flow over multiple particles 189
		6.3.1 Outer solution	136	8.4 Micro-PIV 189
		6.3.2 Replacing the EDL with an effective slip boundary condition	136	8.4.1 Deterministic particle lag
		6.3.3 Replacing the Navier-Stokes equations with the Laplace equation:		8.4.2 Brownian motion 193
		flow-current similitude	137	8.5 Summary 19:
		6.3.4 Reconciling the no-slip condition with irrotational flow	138	8.6 Supplementary reading 19
	6.4	Electroosmotic mobility and the electrokinetic potential	138	8.7 Exercises 19:
		6.4.1 Electrokinetic coupling matrix representation of electroosmosis	140	9 The Diffuse Structure of the Electrical Double Layer
	6.5	Electrokinetic pumps	140	-,
		6.5.1 A planar electrokinetic pump	140	,,
		6.5.2 Types of electrokinetic pumps	143	
	6.6	Summary	145	•
	6.7	Supplementary reading	145	9.1.3 Ion distributions and potential: Poisson–Boltzmann equation 20.
	6.8	Exercises	146	9.1.4 Simplified forms of the nonlinear Poisson–Boltzmann equation
_	D-4	£-1 F1.::4 F1	450	9.1.5 Solutions of the Poisson–Boltzmann equation
7		tial Fluid Flow	153	9.2 Fluid flow in the Gouy-Chapman EDL 200
		Approach for finding potential flow solutions to the Navier–Stokes		9.3 Convective surface conductivity 21
		equations	153	9.4 Accuracy of the ideal-solution and Debye–Hückel approximations 211
	7.2	Laplace equation for velocity potential and stream function	154	9.4.1 Debye–Hückel approximation 21
		7.2.1 Laplace equation for the velocity potential	154	9.4.2 Limitations of the ideal solution approximation 213
		7.2.2 No-slip condition	156	9.5 Modified Poisson–Boltzmann equations 21:
	7.3	Potential flows with plane symmetry	156	9.5.1 Steric correction to ideal solution statistics 213
		7.3.1 Complex algebra and its use in plane-symmetric potential flow	157	9.5.2 Modified Poisson–Boltzmann equation 215
		7.3.2 Monopolar flow: plane-symmetric (line) source with volume outflow		9.5.3 Importance and limitations of Poisson–Boltzmann modifications 216
		per unit depth Λ	160	9.6 Stern layer 21
		7.3.3 Plane-symmetric vortex with counterclockwise circulation per unit		9.7 Summary 21
		depth Γ	163	9.8 Supplementary reading 218
		7.3.4 Dipolar flow: plane-symmetric doublet with dipole moment κ	165	9.9 Exercises 218
		7.3.5 Uniform flow with speed U	168	10 Zeta Potential in Microchannels
		7.3.6 Flow around a corner	170	
		7.3.7 Flow over a circular cylinder	171	10.1 Definitions and notation 225
		7.3.8 Conformal mapping	171	10.2 Chemical and physical origins of equilibrium interfacial charge 220
				10.2.1 Electrochemical potentials 226

		10.2.2 Potential-determining ions	227	12.	3 Microchip electrophoresis: motivation and experimental issues	27
		10.2.3 Nernstian and non-Nernstian surfaces	230		12.3.1 Thermal dissipation	27
	10.3	Expressions relating the surface charge density, surface potential, and			12.3.2 Compact, folded, long-pathlength channels	27
		zeta potential	232	12.4	4 Experimental challenges	27
		10.3.1 Extended interface models: modifications to φ <sub>0</sub>	234		12.4.1 Pressure-driven flow	27
		10.3.2 Fluid inhomogeneity models: relation between φ <sub>0</sub> and ζ	234		12.4.2 Analyte band dispersion in turns and expansions	27
		10.3.3 Slip and multiphase interface models: hydrophobic surfaces	236	12.:	5 Protein and peptide separation	27
	10.4	Observed electrokinetic potentials on microfluidic substrates	237		12.5.1 Protein properties	27
		10.4.1 Electrolyte concentration	237		12.5.2 Protein separation techniques	27
		10.4.2 pH dependence	238		6 Multidimensional separations	27
	10.5	Modifying the zeta potential	238		7 Summary	27
		10.5.1 Indifferent electrolyte concentrations	238		8 Supplementary reading	27
		10.5.2 Surface-active agents	239	12.	9 Exercises	27
		10.5.3 Chemical functionalizations	240	3 Par	rticle Electrophoresis	28
	10.6	Chemical and fluid-mechanical techniques for measuring interfacial	2.0		•	. 20
		properties	240	13.	1 Introduction to electrophoresis: electroosmosis with a moving	20
		10.6.1 Charge titration	240		boundary and quiescent bulk fluid	28
		10.6.2 Electroosmotic flow	241		2 Electrophoresis of particles	28
		10.6.3 Streaming current and potential	242	13	3 Electrophoretic velocity dependence on particle size	28
	10.7	Summary	245		13.3.1 Smoluchowski velocity: large particles, small surface potential	28
		Supplementary reading	246		13.3.2 Henry's function: effect of finite double layers for small φ <sub>0</sub>	28
		Exercises	247	12	13.3.3 Large surface potential – effect of counterion distribution	28
					4 Summary	29
1	Spec	ies and Charge Transport	250		5 Supplementary reading	29
	11.1	Modes of species transport	250	13.0	6 Exercises	29
		11.1.1 Species diffusion	250	I4 DN	A Transport and Analysis	. 29
		11.1.2 Convection	250	14.	1 Physicochemical structure of DNA	29
		11.1.3 Relating diffusivity and electrophoretic mobility:			14.1.1 Chemical structure of DNA	29
		the viscous mobility	252		14.1.2 Physical properties of dsDNA	30
	11.2	Conservation of species: Nernst-Planck equations	253	14.3	2 DNA transport	30
		11.2.1 Species fluxes and constitutive properties	253		14.2.1 DNA transport in bulk aqueous solution	30
		11.2.2 Nernst-Planck equations	254	14.3	3 Ideal chain models for bulk DNA physical properties	30
	11.3	Conservation of charge	256		14.3.1 Idealized models for bulk DNA properties	30
		11.3.1 Charge conservation equation	256		14.3.2 Dependence of transport properties on contour length	32
		11.3.2 Diffusivity, electrophoretic mobility, and molar conductivity	258	14.4	4 Real polymer models	32
	11.4	Logarithmic transform of the Nernst-Planck equations	258		5 dsDNA in confining geometries	32
	11.5	Microfluidic application: scalar-image velocimetry	259		14.5.1 Energy and entropy of controlled polymer extension	32
		11.5.1 SIV using caged-dye imaging	259		14.5.2 Energy and entropy of confinement for ideal polymers	32
		11.5.2 SIV using photobleaching	259		14.5.3 DNA transport in confined geometries	32
	11.6	Summary	259	14.0	6 DNA analysis techniques	32
		Supplementary reading	261		14.6.1 DNA amplification	32
		Exercises	261		14.6.2 DNA separation	32
					14.6.3 DNA microarrays	32
	Micro					
		chip Chemical Separations	. 265	14.	/ Summary	32
	12.1	chip Chemical Separations  Microchip separations: experimental realization	265		7 Summary 8 Supplementary reading	32
	12.1			14.5	7 Summary 8 Supplementary reading 9 Exercises	
	12.1	Microchip separations: experimental realization	265 266 267	14.5 14.5	8 Supplementary reading 9 Exercises	33 33
		Microchip separations: experimental realization 12.1.1 Sample injection	265 266 267	14.5 14.5	8 Supplementary reading	33
		Microchip separations: experimental realization 12.1.1 Sample injection 12.1.2 Resolution	265 266 267	14. 14. 15 Na	8 Supplementary reading 9 Exercises	33 33 33
		Microchip separations: experimental realization 12.1.1 Sample injection 12.1.2 Resolution 1D Band broadening	265 266 267 268	14. 14. 15 Na	8 Supplementary reading 9 Exercises nofluidics: Fluid and Current Flow in Molecular-Scale and Thick-EDL Systems	33 33 33

		15.1.2 Electrokinetic coupling matrix for thick-EDL transport	33
		15.1.3 Circuit models for nanoscale channels	34
	15.2	Transport through nanostructures with interfaces or nonuniform	
		cross-sectional area	34
		15.2.1 1D equilibrium model	34
		15.2.2 Large molecule and particle transport	349
		Supplementary reading	350
	15.4	Exercises	35
16	AC E	Electrokinetics and the Dynamics of Diffuse Charge	35
	16.1	Electroosmosis with temporally varying interfacial potential	350
	16.2	Equivalent circuits	350
		16.2.1 The double layer as a capacitor	35
	16.3	Induced-charge flow phenomena	36
		16.3.1 Induced-charge double layers	36
		16.3.2 Flow due to induced-charge double layers – induced-charge	
		electroosmosis	36
		16.3.3 Flow due to induced-charge double layers – AC electroosmosis	36
		Electrothermal fluid flow	36
		Summary	36
		Supplementary reading	36
	16.7	Exercises	369
17		icle and Droplet Actuation: Dielectrophoresis, Magnetophoresis,	
	and l	Digital Microfluidics	373
	17.1	Dielectrophoresis	373
		17.1.1 Inferring the Coulomb force on an enclosed volume from	
		the electric field outside the volume	37.
		17.1.2 The force on an uncharged, uniform, isotropic sphere in a linearly	
		varying electric field with uniform, isotropic phase	37:
		17.1.3 Maxwellian equivalent body for inhomogeneous, spherically	
		symmetric particles	38
		17.1.4 Dielectrophoresis of charged spheres	382
		17.1.5 Dielectrophoresis of nonspherical objects or objects in nonlinearly	
		varying fields	382
		17.1.6 Nonuniform and anisotropic phase effects	38
	17.2	Particle magnetophoresis	389
		17.2.1 Origin of magnetic fields in materials	390
		17.2.2 Attributes of magnetism	39:
		17.2.3 Magnetic properties of superparamagnetic beads	392
		17.2.4 Magnetophoretic forces	392
	17.0	17.2.5 DC magnetophoresis of spheres – linear limit	393
	17.3	Digital microfluidics	393
	17.4	17.3.1 Electrocapillarity and electrowetting	394
		Summary	395
		Supplementary reading Exercises	390
	17.6	Exercises	39
		ENDIX A. Units and Fundamental Constants	40
		Units	40.
	A.2	Fundamental physical constants	40

APPE	NDIX B. Properties of Electrolyte Solutions	407
B.1	Fundamental properties of water	407
B.2	Aqueous solutions and key parameters	407
B.3	Chemical reactions, rate constants, and equilibrium	408
	B.3.1 Henderson-Hasselbach equation	409
	B.3.2 Conjugate acids and bases; buffers	411
	B.3.3 Ionization of water	411
	B.3.4 Solubility product of weakly soluble salts	412
	B.3.5 Ideal solution limit and activity	412
	B.3.6 Electrochemical potentials	413
B.4	Effects of solutes	413
D.4	B.4.1 Dielectric increments	413
B.5	Summary	415
		415
B.6	Supplementary reading Exercises	
B.7	Exercises	416
APPE	ENDIX C. Coordinate Systems and Vector Calculus	418
C.1	Coordinate systems	418
	C.1.1 3D coordinate systems	418
	C.1.2 2D coordinate systems	419
C.2	Vector calculus	420
	C.2.1 Scalars, vectors, and tensors	420
	C.2.2 Vector operations	423
	C.2.3 Del or nabla operations	426
	C.2.4 Biharmonic and E <sup>4</sup> operators	431
	C.2.5 Vector identities	431
	C.2.6 Dyadic operations	433
C3	Summary	433
	Supplementary reading	433
	Exercises	434
Ci	Lacroses	454
APPE	NDIX D. Governing Equation Reference	436
D.1	Scalar Laplace equation	436
D.2	Poisson–Boltzmann equation	437
D.3	Continuity equation	437
D.4	Navier-Stokes equations	438
D.5	Supplementary reading	439
	NDIX E. Nondimensionalization and Characteristic Parameters	440
E.1	Buckingham Π theorem	440
E.1 E.2	Nondimensionalization of governing equations	440
E.2		440
	E.2.1 Nondimensionalization of the Navier–Stokes equations:	440
	Reynolds number	440
	E.2.2 Nondimensionalization of the passive scalar transfer equation:	
	Peclet number	443
	E.2.3 Nondimensionalization of the Poisson–Boltzmann equation: Debye	
	length and thermal voltage	445
E.3	Summary	447
E.4	Supplementary reading	448
E 5	Exercises	448

	ENDIX F. Multipolar Solutions to the Laplace and Stokes Equations	
F.1	Laplace equation	45
	F.1.1 Laplace equation solutions for axisymmetric spherical coordinates:	
	separation of variables and multipolar expansions	45
	F.1.2 Systems with plane symmetry: 2D cylindrical coordinates	45
F.2	Stokes equations	45
	F.2.1 The Green's function for Stokes flow with a point source	45
F.3	Stokes multipoles: stresslet and rotlet	45
F.4	Summary	46
F.5	Supplementary reading	46
F.6	Exercises	46
	ENDIX G. Complex Functions	
G.1		46
	G.1.1 Arithmetic operations	46
	G.1.2 Calculus operations	46
G.2	5 1	46
G.3		46
	G.3.1 Applicability of the analytic representation	47
	G.3.2 Mathematical rules for using the analytic representation of	
	harmonic parameters	47
	Kramers–Krönig relations	47
G.5	Conformal mapping	47
	G.5.1 Joukowski transform	47
	G.5.2 Schwarz-Christoffel transform	47
G.6		47
G.7		47
G.8	Exercises	47
APPI	ENDIX H. Interaction Potentials: Atomistic Modeling of Solvents and Solutes	47
H.1	Thermodynamics of intermolecular potentials	47
	H.1.1 Monopole pair potentials	47
	H.1.2 Spherically symmetric multipole pair potentials	47
H.2	Liquid-state theories	47
	H.2.1 Integral techniques for concentration profiles	47
	H.2.2 Why the direct correlation function does not describe	
	concentration profiles	48
	H.2.3 Total correlation functions and the Ornstein–Zernike equation	48
H.3	Excluded volume calculations	48
H.4	Atomistic simulations	48
	H.4.1 Defining atomic forces and accelerations	48
	H.4.2 Water models	48
	H.4.3 Nondimensionalization in MD simulations	49
H.5		49
H.6	Supplementary reading	49
H.7	Exercises	49
Bibl	liography	49
Inde	x	50



#### ... and lots of applications can be envisioned ...

Figure 8 Patients that have spinal cord lesions can now be healed effectively thanks to the injection of a product into the cereberospinal fluid. The efficacy of this mode of injection is far greater than by oral means. The company Medtronic has commercialized these injection pumps, which are generally implanted below the abdomen and connected to the zone to be treated using a 500 μm diameter catheter, which the neurosurgeon must manipulate with great dexterity. There are also implanted pumps for the injection of insulin into the liver for the treatment of diabetes.



### Appendix A (cf. slide 61)

In spherical coordinates:

$$\nabla \times \mathbf{q} = \mathbf{e}_{r} \frac{1}{r \sin \theta} \left[ \frac{\partial}{\partial \theta} \left( q_{\phi} \sin \theta \right) - \frac{\partial q_{\theta}}{\partial \phi} \right] +$$

$$\mathbf{e}_{\theta} \frac{1}{r} \left[ \frac{1}{\sin \theta} \frac{\partial q_{r}}{\partial \phi} - \frac{\partial}{\partial r} \left( r \ q_{\phi} \right) \right] +$$

$$\mathbf{e}_{\phi} \frac{1}{r} \left[ \frac{\partial \left( r \ q_{\theta} \right)}{\partial r} - \frac{\partial q_{r}}{\partial \theta} \right]$$
from which:  $\mathbf{v} = \nabla \times \left( \frac{\psi \ \mathbf{e}_{\phi}}{r \sin \theta} \right) = \mathbf{e}_{r} \left( \frac{1}{r^{2} \sin \theta} \frac{\partial \psi}{\partial \theta} \right) + \mathbf{e}_{\theta} \left( \frac{-1}{r \sin \theta} \frac{\partial \psi}{\partial r} \right)$ 

$$v_{\mathbf{r}}$$

### Appendix B (cf. slide 62)

$$\nabla \times \mathbf{v} = \nabla \times \nabla \times \left(\frac{\psi \mathbf{e}_{\phi}}{r \sin \theta}\right) = \nabla \times \left[\mathbf{e}_{r} \left(\frac{1}{r^{2} \sin \theta} \frac{\partial \psi}{\partial \theta}\right) - \mathbf{e}_{\theta} \left(\frac{1}{r \sin \theta} \frac{\partial \psi}{\partial r}\right)\right] = \mathbf{e}_{\phi} \frac{-1}{r \sin \theta} \left[\frac{\partial^{2} \psi}{\partial r^{2}} + \frac{\sin \theta}{r^{2}} \frac{\partial}{\partial \theta} \left(\frac{1}{\sin \theta} \frac{\partial \psi}{\partial r}\right)\right]$$

only component of the vorticity vector:  $\zeta$ 

## Appendix C (cf. slide 71)

The operator is applied a first time ...

$$\left[\frac{\partial^{2}}{\partial r^{2}} + \frac{\sin\theta}{r^{2}} \frac{\partial}{\partial \theta} \left(\frac{1}{\sin\theta} \frac{\partial}{\partial \theta}\right)\right] (f(r)v_{\infty}\sin^{2}\theta)$$

$$= v_{\infty} \left[\sin^{2}\theta \frac{\partial^{2}f(r)}{\partial r^{2}} + f(r) \frac{\sin\theta}{r^{2}} \frac{\partial}{\partial \theta} \left(\frac{1}{\sin\theta} \frac{\partial\sin^{2}\theta}{\partial \theta}\right)\right]$$

$$= v_{\infty} \left[\sin^{2}\theta \frac{\partial^{2}f(r)}{\partial r^{2}} + f(r) \frac{\sin\theta}{r^{2}} \frac{\partial}{\partial \theta} \frac{2\sin\theta\cos\theta}{\sin\theta}\right]$$

$$= v_{\infty} \left[\sin^{2}\theta \frac{\partial^{2}f(r)}{\partial r^{2}} + 2f(r) \frac{\sin\theta}{r^{2}} \frac{\partial\cos\theta}{\partial \theta}\right]$$

$$= v_{\infty} \left[\sin^{2}\theta \frac{\partial^{2}f(r)}{\partial r^{2}} + 2f(r) \frac{\sin\theta}{r^{2}} \frac{\partial\cos\theta}{\partial \theta}\right]$$

$$= v_{\infty} \left[\sin^{2}\theta \frac{\partial^{2}f(r)}{\partial r^{2}} - 2\frac{\sin^{2}\theta}{r^{2}} f(r)\right]$$

## Appendix C (cf. slide 71)

... and then a second time ...

$$\begin{split} &\left[\frac{\partial^{2}}{\partial r^{2}} + \frac{\sin\theta}{r^{2}} \frac{\partial}{\partial \theta} \left(\frac{1}{\sin\theta} \frac{\partial}{\partial r}\right)\right] \left[v_{\infty} \left(\sin^{2}\theta \ f'' - 2\frac{\sin^{2}\theta}{r^{2}} f\right)\right] = \\ &v_{\infty} \sin^{2}\theta \left[f'''' - 2\frac{\partial}{\partial r} \left(-2\frac{f}{r^{3}} + \frac{f'}{r^{2}}\right)\right] + v_{\infty} \frac{\sin\theta}{r^{2}} \frac{\partial}{\partial \theta} \left[2 \cos\theta \ f'' - 4 \cos\theta \ \frac{f}{r^{2}}\right] = \\ &v_{\infty} \sin^{2}\theta \left[f'''' - 4\frac{f''}{r^{2}} + 8\frac{f'}{r^{3}} - 8\frac{f}{r^{4}}\right] \end{split}$$

## Appendix D (cf. slide 72)

The details of the solution of the equidimensional equation are:

$$r^{4} \frac{d^{4}ar^{n}}{dr^{4}} - 4r^{2} \frac{d^{2}ar^{n}}{dr^{2}} + 8r \frac{dar^{n}}{dr} - 8ar^{n} = 0$$

$$r^{4} (n)(n-1)(n-2)(n-3)ar^{n-4} - 4r^{2}(n)(n-1)ar^{n-2} + 8r(n)ar^{n-1} - 8ar^{n}$$
divide by  $ar^{n}$ 

$$(n)(n-1)(n-2)(n-3) - 4(n)(n-1) + 8n - 8 = 0$$

This is a 4<sup>th</sup> order polynomialwhich can also be written as:

$$[n (n-1)-2](n-2)(n-3)-2]=0$$

and there are 4 possible values for *n* which turn out to be

-1, 1, 2 and 4.

### Appendix D (cf. slide 72)

Thus:

$$f(r) = \frac{A}{r} + Br + Cr^2 + Dr^4$$
 which means that

$$\psi(r,\theta) = v_{\infty} \sin^2\theta \left[ \frac{A}{r} + Br + Cr^2 + Dr^4 \right];$$

the boundary conditions state that

$$f(R) = 0, f'(R) = 0, f(\infty) = \frac{1}{2} r^2$$
 (cf. slide 69)

from which:

$$A = \frac{1}{4}R^3$$
,  $B = -\frac{3}{4}R$ ,  $C = \frac{1}{2}$ ,  $D = 0$ 

### Appendix E (cf. slide 93)

How much does a spherical particle coast after removing thrust?

From Stokes flow solution, the force on the particle F = 6  $\pi \mu V a$  tends to decelerate it, *i.e.*  $M \, \mathrm{d} V / \mathrm{d} t$  = 6  $\pi \mu V R$ , with M and  $\rho_p$  the particle's mass and density, yielding:

$$dV/V = \frac{9}{2} \frac{\mu}{\rho_p R^2} dt.$$

This leads to an exponential solution:  $V(t) = V_0 \exp(t/\tau_p)$  with

$$\tau_p = \frac{2}{9} \frac{\rho_p R^2}{\mu}$$

## Appendix E (cf. slide 93)

A micro-organism (length scale  $R \approx 1 \ \mu m$ ) moving in water at a characteristic speed of 30  $\mu m/s$  will coast for a time of order

$$\tau_p = 0.2 \ \mu s$$

over a coasting distance of order  $V_0 \tau_p$ , *i.e.* 

0.07 
$$\AA$$

Purcell (1977) states that "if you are at very low Reynolds number, what you are doing at the moment is entirely determined by the forces that are exerted on you *at the moment*, and by nothing in the past."

In a footnote he adds that "in that world, Aristotle's mechanics is correct!"

## Appendix F (cf. slide 101)

Boundary conditions for the undeformable "drop":

- Inside the bubble we have
- $\bar{A} = \bar{B} = 0$  so that  $v_r$  and  $v_\theta$  are finite at r = 0
- at r = a the radial velocity is zero, so that  $\bar{C} + \bar{D}a^2 = 0$
- Outside the bubble we have:
- D = 0, C = V/2 (see previous problem)
- at r = a the radial velocity vanishes, so that  $A/a^3 + B/a = -V/2$

## Appendix F (cf. slide 101)

#### At the interface:

• The circumferential velocities inside and outside the sphere must be the same,  $v_{\theta l} = v_{\theta 2}$  at r = a, leading to:

$$2 \bar{C} = \frac{A}{a^3} - \frac{B}{a} - V$$

• The circumferential shear stresses at the interface inside and outside must be equal in magnitude and in opposite directions. Since  $v_r = 0$  on the interface, this condition is

$$\mu \left( \frac{\partial v_{\theta}}{\partial r} - \frac{v_{\theta}}{r} \right)_{outside} = -\overline{\mu} \left( \frac{\partial v_{\theta}}{\partial r} - \frac{v_{\theta}}{r} \right)_{inside}$$
 leading to

6 
$$\overline{C} \, \overline{\mu} = \mu \, (4 \, A/a^3 - 2 \, B/a - V)$$

## Further readings

Beyond the textbooks shown on slide 11, and the few references given throughout the slides, other material of interest includes:

- E. Lauga & T.R. Powers, The hydrodynamics of swimming microorganisms, Rep. Prog. Phys. 72 (2009) 096601
- http://www.math.nyu.edu/faculty/childres/chpseven.PDF
- http://www.mit.edu/~zulissi/courses/slow\_viscous\_flows.pdf
- http://www.kirbyresearch.com/index.cfm/wrap/textbook/microfluidi csnanofluidics.html
- P. Tabeling, *Introduction to Microfluidics*, Oxford U. Press (2005)
- Dongquing Li, Encyclopedia of Microfluidics and Nanofluidics,
  - Springer (2008)
- Microfluidics and Nanofluidics, Springer
- Lab on a Chip, Royal Soc. of Chemistry



Lab on a Chip

### Further documentation

Absolutely "can't-miss":

National Committee for Fluid Fluid Mechanics Films

http://web.mit.edu/hml/ncfmf.html

